Data sheet

3SU1150-2BM60-3NA0



Selector switch, illuminable, 22 mm, round, metal, shiny, white, selector switch, short, 3 switch positions I>O<II, momentary contact type, actuating angle 2x45°, 10:30h/12h/13:30h, with holder, 1 NO, 1 NO, Spring-type terminal

product brand name	SIRIUS ACT
product designation	Selector switches
design of the product	Complete unit
product type designation	3SU1
product line	Metal, shiny, 22 mm
manufacturer's article number	
 of supplied contact module at position 1 	3SU1400-1AA10-3BA0
 of supplied contact module at position 2 	3SU1400-1AA10-3BA0
 of the supplied holder 	<u>3SU1550-0AA10-0AA0</u>
 of the supplied actuator 	3SU1052-2BM60-0AA0
Enclosure	
number of command points	1
Actuator	
design of the actuating element	Selector, short
principle of operation of the actuating element	momentary contact, 2x45° (10:30 h/12 h/13:30 h), return on both sides
product extension optional light source	Yes
color of the actuating element	white
material of the actuating element	plastic
shape of the actuating element	round
outer diameter of the actuating element	32.3 mm
number of contact modules	2
number of switching positions	3
actuating angle	
• clockwise	45°
anticlockwise	45°
Front ring	
product component front ring	Yes
design of the front ring	standard
material of the front ring	Metal, high gloss
color of the front ring	silver
Holder	
material of the holder	Plastic
Display	
number of LED modules	0
General technical data	
product function positive opening	No
product component light source	No
insulation voltage rated value	500 V
degree of pollution	3
type of voltage of the operating voltage	AC/DC

	C IA/
surge voltage resistance rated value	6 kV
protection class IP	IP66, IP67, IP69(IP69K)
• of the terminal	IP20
degree of protection NEMA rating	1, 2, 3, 3R, 4, 4X, 12, 13
shock resistance	
according to IEC 60068-2-27	sinusoidal half-wave 15g / 11 ms
vibration resistance	
according to IEC 60068-2-6	10 500 Hz: 5g
operating frequency maximum	1 800 1/h
mechanical service life (operating cycles) typical	1 000 000
electrical endurance (operating cycles) typical	10 000 000
thermal current	10 A
reference code according to IEC 81346-2	S
continuous current of the C characteristic MCB	10 A; for a short-circuit current smaller than 400 A
continuous current of the quick DIAZED fuse link	10 A
continuous current of the DIAZED fuse link gG	10 A
Substance Prohibitance (Date)	10/01/2014
operating voltage	
• at AC	
— at 50 Hz rated value	5 500 V
— at 60 Hz rated value	5 500 V
at DC rated value	5 500 V
Power Electronics	
contact reliability	One maloperation per 100 million (17 V, 5 mA), one maloperation per 10 million
A socilization a singuist	(5 V, 1 mA)
Auxiliary circuit	
design of the contact of auxiliary contacts	Silver alloy
number of NC contacts for auxiliary contacts	0
number of NO contacts for auxiliary contacts	2
Connections/ Terminals	
type of electrical connection	spring-loaded terminals
of modules and accessories	Spring-type terminal
type of connectable conductor cross-sections	
 solid without core end processing 	2x (0.25 1.5 mm²)
 finely stranded with core end processing 	2x (0.25 0.75 mm²)
	2x (0.25 1.5 mm²)
• finely stranded without core end processing	
• for AWG cables	2x (24 16)
• for AWG cables tightening torque of the screws in the bracket	
• for AWG cables tightening torque of the screws in the bracket Safety related data	2x (24 16) 1 1.2 N·m
for AWG cables tightening torque of the screws in the bracket Safety related data B10 value with high demand rate according to SN 31920	2x (24 16)
for AWG cables tightening torque of the screws in the bracket Safety related data B10 value with high demand rate according to SN 31920 proportion of dangerous failures	2x (24 16) 1 1.2 N·m
for AWG cables tightening torque of the screws in the bracket Safety related data B10 value with high demand rate according to SN 31920 proportion of dangerous failures with low demand rate according to SN 31920	2x (24 16) 1 1.2 N·m 300 000
for AWG cables tightening torque of the screws in the bracket Safety related data B10 value with high demand rate according to SN 31920 proportion of dangerous failures	2x (24 16) 1 1.2 N·m
for AWG cables tightening torque of the screws in the bracket Safety related data B10 value with high demand rate according to SN 31920 proportion of dangerous failures with low demand rate according to SN 31920 with high demand rate according to SN 31920 failure rate [FIT] with low demand rate according to SN 31920	2x (24 16) 1 1.2 N·m 300 000
for AWG cables tightening torque of the screws in the bracket Safety related data B10 value with high demand rate according to SN 31920 proportion of dangerous failures	2x (24 16) 1 1.2 N·m 300 000 20 % 20 %
for AWG cables tightening torque of the screws in the bracket Safety related data B10 value with high demand rate according to SN 31920 proportion of dangerous failures with low demand rate according to SN 31920 with high demand rate according to SN 31920 failure rate [FIT] with low demand rate according to SN 31920	2x (24 16) 1 1.2 N·m 300 000 20 % 20 %
for AWG cables tightening torque of the screws in the bracket Safety related data B10 value with high demand rate according to SN 31920 proportion of dangerous failures with low demand rate according to SN 31920 with high demand rate according to SN 31920 failure rate [FIT] with low demand rate according to SN 31920 Ambient conditions	2x (24 16) 1 1.2 N·m 300 000 20 % 20 %
for AWG cables tightening torque of the screws in the bracket Safety related data B10 value with high demand rate according to SN 31920 proportion of dangerous failures with low demand rate according to SN 31920 with high demand rate according to SN 31920 failure rate [FIT] with low demand rate according to SN 31920 Ambient conditions ambient temperature	2x (24 16) 1 1.2 N·m 300 000 20 % 20 % 100 FIT
for AWG cables tightening torque of the screws in the bracket Safety related data B10 value with high demand rate according to SN 31920 proportion of dangerous failures with low demand rate according to SN 31920 with high demand rate according to SN 31920 failure rate [FIT] with low demand rate according to SN 31920 Ambient conditions ambient temperature during operation	2x (24 16) 1 1.2 N·m 300 000 20 % 20 % 100 FIT -25 +70 °C
for AWG cables tightening torque of the screws in the bracket Safety related data B10 value with high demand rate according to SN 31920 proportion of dangerous failures with low demand rate according to SN 31920 with high demand rate according to SN 31920 failure rate [FIT] with low demand rate according to SN 31920 Ambient conditions ambient temperature during operation during storage environmental category during operation according to IEC 60721	2x (24 16) 1 1.2 N·m 300 000 20 % 20 % 100 FIT -25 +70 °C -40 +80 °C 3M6, 3S2, 3B2, 3C3, 3K6 (with relative air humidity of 10 95%, no
for AWG cables tightening torque of the screws in the bracket Safety related data B10 value with high demand rate according to SN 31920 proportion of dangerous failures with low demand rate according to SN 31920 with high demand rate according to SN 31920 failure rate [FIT] with low demand rate according to SN 31920 Ambient conditions ambient temperature during operation during storage environmental category during operation according to IEC 60721 Installation/ mounting/ dimensions	2x (24 16) 1 1.2 N·m 300 000 20 % 20 % 100 FIT -25 +70 °C -40 +80 °C 3M6, 3S2, 3B2, 3C3, 3K6 (with relative air humidity of 10 95%, no
for AWG cables tightening torque of the screws in the bracket Safety related data B10 value with high demand rate according to SN 31920 proportion of dangerous failures with low demand rate according to SN 31920 with high demand rate according to SN 31920 failure rate [FIT] with low demand rate according to SN 31920 Ambient conditions ambient temperature during operation during storage environmental category during operation according to IEC 60721	2x (24 16) 1 1.2 N·m 300 000 20 % 20 % 100 FIT -25 +70 °C -40 +80 °C 3M6, 3S2, 3B2, 3C3, 3K6 (with relative air humidity of 10 95%, no
for AWG cables tightening torque of the screws in the bracket Safety related data B10 value with high demand rate according to SN 31920 proportion of dangerous failures with low demand rate according to SN 31920 with high demand rate according to SN 31920 with high demand rate according to SN 31920 failure rate [FIT] with low demand rate according to SN 31920 Ambient conditions ambient temperature	2x (24 16) 1 1.2 N·m 300 000 20 % 20 % 100 FIT -25 +70 °C -40 +80 °C 3M6, 3S2, 3B2, 3C3, 3K6 (with relative air humidity of 10 95%, no condensation in operation permitted for all devices behind front panel)
for AWG cables tightening torque of the screws in the bracket Safety related data B10 value with high demand rate according to SN 31920 proportion of dangerous failures	2x (24 16) 1 1.2 N·m 300 000 20 % 20 % 100 FIT -25 +70 °C -40 +80 °C 3M6, 3S2, 3B2, 3C3, 3K6 (with relative air humidity of 10 95%, no condensation in operation permitted for all devices behind front panel) Front plate mounting 40 mm
for AWG cables tightening torque of the screws in the bracket Safety related data B10 value with high demand rate according to SN 31920 proportion of dangerous failures with low demand rate according to SN 31920 with high demand rate according to SN 31920 failure rate [FIT] with low demand rate according to SN 31920 Ambient conditions ambient temperature during operation during storage environmental category during operation according to IEC 60721 Installation/ mounting/ dimensions fastening method of modules and accessories height width	2x (24 16) 1 1.2 N·m 300 000 20 % 20 % 100 FIT -25 +70 °C -40 +80 °C 3M6, 3S2, 3B2, 3C3, 3K6 (with relative air humidity of 10 95%, no condensation in operation permitted for all devices behind front panel) Front plate mounting 40 mm 32.3 mm
for AWG cables tightening torque of the screws in the bracket Safety related data B10 value with high demand rate according to SN 31920 proportion of dangerous failures with low demand rate according to SN 31920 with high demand rate according to SN 31920 failure rate [FIT] with low demand rate according to SN 31920 Ambient conditions ambient temperature during operation during storage environmental category during operation according to IEC 60721 Installation/ mounting/ dimensions fastening method of modules and accessories height width shape of the installation opening	2x (24 16) 1 1.2 N·m 300 000 20 % 20 % 100 FIT -25 +70 °C -40 +80 °C 3M6, 3S2, 3B2, 3C3, 3K6 (with relative air humidity of 10 95%, no condensation in operation permitted for all devices behind front panel) Front plate mounting 40 mm 32.3 mm round
for AWG cables tightening torque of the screws in the bracket Safety related data B10 value with high demand rate according to SN 31920 proportion of dangerous failures • with low demand rate according to SN 31920 • with high demand rate according to SN 31920 failure rate [FIT] with low demand rate according to SN 31920 Ambient conditions ambient temperature • during operation • during storage environmental category during operation according to IEC 60721 Installation/ mounting/ dimensions fastening method • of modules and accessories height width shape of the installation opening mounting diameter	2x (24 16) 1 1.2 N·m 300 000 20 % 20 % 100 FIT -25 +70 °C -40 +80 °C 3M6, 3S2, 3B2, 3C3, 3K6 (with relative air humidity of 10 95%, no condensation in operation permitted for all devices behind front panel) Front plate mounting 40 mm 32.3 mm round 22.3 mm
• for AWG cables tightening torque of the screws in the bracket Safety related data B10 value with high demand rate according to SN 31920 proportion of dangerous failures • with low demand rate according to SN 31920 • with high demand rate according to SN 31920 failure rate [FIT] with low demand rate according to SN 31920 Ambient conditions ambient temperature • during operation • during storage environmental category during operation according to IEC 60721 Installation/ mounting/ dimensions fastening method • of modules and accessories height width shape of the installation opening mounting diameter positive tolerance of installation diameter	2x (24 16) 1 1.2 N·m 300 000 20 % 20 % 100 FIT -25 +70 °C -40 +80 °C 3M6, 3S2, 3B2, 3C3, 3K6 (with relative air humidity of 10 95%, no condensation in operation permitted for all devices behind front panel) Front plate mounting 40 mm 32.3 mm round 22.3 mm 0.4 mm
• for AWG cables tightening torque of the screws in the bracket Safety related data B10 value with high demand rate according to SN 31920 proportion of dangerous failures • with low demand rate according to SN 31920 • with high demand rate according to SN 31920 failure rate [FIT] with low demand rate according to SN 31920 Ambient conditions ambient temperature • during operation • during storage environmental category during operation according to IEC 60721 Installation/ mounting/ dimensions fastening method • of modules and accessories height width shape of the installation opening mounting diameter positive tolerance of installation diameter mounting height	2x (24 16) 1 1.2 N·m 300 000 20 % 20 % 100 FIT -25 +70 °C -40 +80 °C 3M6, 3S2, 3B2, 3C3, 3K6 (with relative air humidity of 10 95%, no condensation in operation permitted for all devices behind front panel) Front plate mounting 40 mm 32.3 mm round 22.3 mm 0.4 mm 28.8 mm
• for AWG cables tightening torque of the screws in the bracket Safety related data B10 value with high demand rate according to SN 31920 proportion of dangerous failures • with low demand rate according to SN 31920 • with high demand rate according to SN 31920 failure rate [FIT] with low demand rate according to SN 31920 Ambient conditions ambient temperature • during operation • during storage environmental category during operation according to IEC 60721 Installation/ mounting/ dimensions fastening method • of modules and accessories height width shape of the installation opening mounting diameter positive tolerance of installation diameter	2x (24 16) 1 1.2 N·m 300 000 20 % 20 % 100 FIT -25 +70 °C -40 +80 °C 3M6, 3S2, 3B2, 3C3, 3K6 (with relative air humidity of 10 95%, no condensation in operation permitted for all devices behind front panel) Front plate mounting 40 mm 32.3 mm round 22.3 mm 0.4 mm

Certificates/ approvals

General Product Approval

Declaration of Conformity



Confirmation









Declaration of Conformity

Test Certificates

Marine / Shipping



Type Test Certificates/Test Report

Special Test Certificate







Marine / Shipping

other

Environment



Confirmation

Environmental Confirmations

Further information

Siemens has decided to exit the Russian market (see here).

https://press.siemens.com/global/en/pressrelease/siemens-wind-down-russian-business

Siemens is working on the renewal of the current EAC certificates.

Please contact your local Siemens office on the status of validity of the EAC certification if you intend to import or offer to supply these products to an EAC relevant market (other than the sanctioned EAEU member states Russia or Belarus).

Information on the packaging

https://support.industry.siemens.com/cs/ww/en/view/109813875

Information- and Downloadcenter (Catalogs, Brochures,...)

https://www.siemens.com/ic10

Industry Mall (Online ordering system)

https://mall.industry.siemens.com/mall/en/en/Catalog/product?mlfb=3SU1150-2BM60-3NA0

Cax online generator

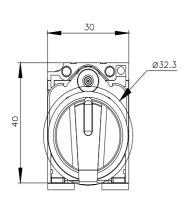
http://support.automation.siemens.com/WW/CAXorder/default.aspx?lang=en&mlfb=3SU1150-2BM60-3NA0

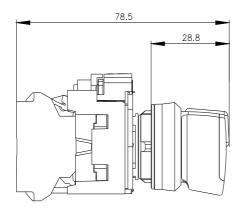
Service&Support (Manuals, Certificates, Characteristics, FAQs,...)

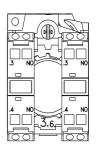
https://support.industry.siemens.com/cs/ww/en/ps/3SU1150-2BM60-3NA0

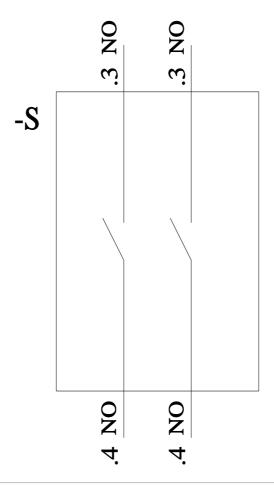
 $Image\ database\ (product\ images,\ 2D\ dimension\ drawings,\ 3D\ models,\ device\ circuit\ diagrams,\ EPLAN\ macros,\ ...)$

http://www.automation.siemens.com/bilddb/cax_de.aspx?mlfb=3SU1150-2BM60-3NA0&lang=en









last modified: 1/26/2022 🖸

