SIEMENS

Data sheet 3RH1921-1CA01



front-side auxiliary switch, 1 NC contact, screw terminal, for contactors 3RT1

product brand name	SIRIUS
product category	Auxiliary switch
product designation	auxiliary switch
design of the product	for snapping onto the front
product type designation	3RH19
suitability for use	Contactor relay and power contactor
General technical data	
size of contactor	S0
insulation voltage with degree of pollution 3 at AC rated value	690 V
surge voltage resistance rated value	6 kV
protection class IP on the front	IP20
mechanical service life (operating cycles) typical	10 000 000
electrical endurance (operating cycles) at AC-15 at 230 V typical	200 000
Substance Prohibitance (Date)	07/01/2006
number of NC contacts for auxiliary contacts	
instantaneous contact	1
number of NO contacts for auxiliary contacts	
• instantaneous contact	0
number of CO contacts of auxiliary contacts instantaneous contact	0
operational current at AC-15 at 690 V rated value	1 A
operational current of auxiliary contacts at AC-12	
• at 24 V	10 A
• at 230 V	10 A
operational current of auxiliary contacts at AC-14	
● at 125 V	6 A
● at 250 V	6 A
operational current of auxiliary contacts at AC-12 maximum	10 A
operational current of auxiliary contacts at AC-15	
• at 24 V	6 A
• at 230 V	6 A
• at 400 V	3 A
operational current of auxiliary contacts at DC-12	
• at 24 V	10 A
• at 110 V	3 A
• at 220 V	1 A
operational current with 2 current paths in series at DC-12	
• at 24 V rated value	10 A
• at 60 V rated value	10 A
• at 110 V rated value	4 A

 at 220 V rated value 	2 A
 at 440 V rated value 	1.3 A
at 600 V rated value	0.65 A
operational current with 3 current paths in series at DC-12	
at 24 V rated value	10 A
at 60 V rated value	10 A
at 110 V rated value	10 A
at 220 V rated value	3.6 A
at 440 V rated value	2.5 A
at 600 V rated value	1.8 A
operational current with 2 current paths in series at DC-13	
at 24 V rated value	10 A
at 60 V rated value	3.5 A
at 110 V rated value	1.3 A
at 220 V rated value	0.9 A
at 440 V rated value	0.2 A
at 600 V rated value	0.1 A
operational current with 3 current paths in series at DC-13	
at 24 V rated value	10 A
at 60 V rated value	4.7 A
• at 110 V rated value	3 A
• at 220 V rated value	1.2 A
at 440 V rated value	0.5 A
at 600 V rated value	0.26 A
operational current of auxiliary contacts at DC-13	
• at 24 V	6 A
● at 48 V	2 A
• at 60 V	2 A
• at 110 V	1A
• at 125 V	0.9 A
• at 220 V	0.3 A
• at 250 V	0.3 A
contact reliability of auxiliary contacts	1 faulty switching per 100 million (17 V, 1 mA)
Ambient conditions	, ready someoning per recommend (ready)
ambient temperature	
during operation	-25 +60 °C
during storage	-55 +80 °C
Safety related data	00 · · · · · · ·
product function	
mirror contact according to IEC 60947-4-1	Yes; with 3RT1
• positively driven operation according to IEC 60947-5-1	No.
contact reliability of auxiliary contacts	1 faulty switching per 100 million (17 V, 1 mA)
Installation/ mounting/ dimensions	ridary switching per 100 million (17 V, 1 min)
fastening method	snan-on mounting
	snap-on mounting 38 mm
height	10 mm
depth	51 mm
Connections/ Terminals	JT IIIIII
	corous typo terminals
type of electrical connection for auxiliary and control circuit	screw-type terminals
connectable conductor cross-section for auxiliary contacts • solid or stranded	0.5 2.5 mm ²
	0.5 2.5 mm ²
finely stranded with core end processing tune of connectable conductor cross sections.	0.5 2.5 mm ²
type of connectable conductor cross-sections	
for auxiliary contacts colid or stranded	2v (0.5
— solid or stranded	2x (0.5 1.5 mm²), 2x (0.75 2.5 mm²)
— finely stranded with core end processing	2x (0.5 1.5 mm²), 2x (0.75 2.5 mm²)
for AWG cables for auxiliary contacts AWG number as caded connectable conductor cross section for	2x (20 16), 2x (18 14)
AWG number as coded connectable conductor cross section for auxiliary contacts	20 14
Approvals Certificates	





Confirmation



<u>KC</u>



Functional Safety/Safety of Machinery

Declaration of Conformity

Test Certificates

Marine / Shipping

Type Examination Certificate





Type Test Certificates/Test Report

Special Test Certificate



Marine / Shipping









Confirmation

other

Special Test Certificate

Railway

Railway

Vibration and Shock

Type Test Certificates/Test Report

Further information

Siemens has decided to exit the Russian market (see here).

https://press.siemens.com/global/en/pressrelease/siemens-wind-down-russian-business

Siemens is working on the renewal of the current EAC certificates.

Please contact your local Siemens office on the status of validity of the EAC certification if you intend to import or offer to supply these products to an EAC relevant market (other than the sanctioned EAEU member states Russia or Belarus).

Information on the packaging

https://support.industry.siemens.com/cs/ww/en/view/109813875

Information- and Downloadcenter (Catalogs, Brochures,...)

https://www.siemens.com/ic10

Industry Mall (Online ordering system)

https://mall.industry.siemens.com/mall/en/en/Catalog/product?mlfb=3RH1921-1CA01

Cax online generator

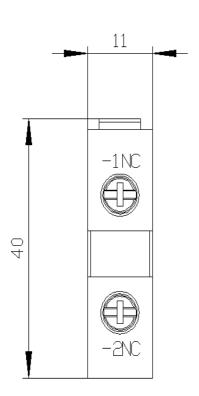
http://support.automation.siemens.com/WW/CAXorder/default.aspx?lang=en&mlfb=3RH1921-1CA01

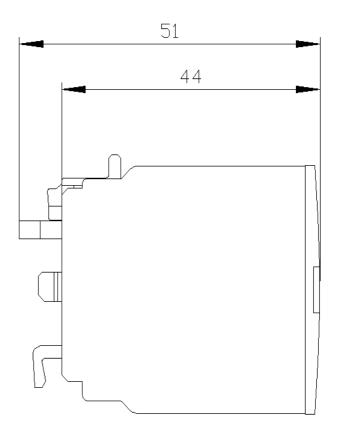
 $Service \& Support \ (Manuals, \ Certificates, \ Characteristics, \ FAQs, ...)$

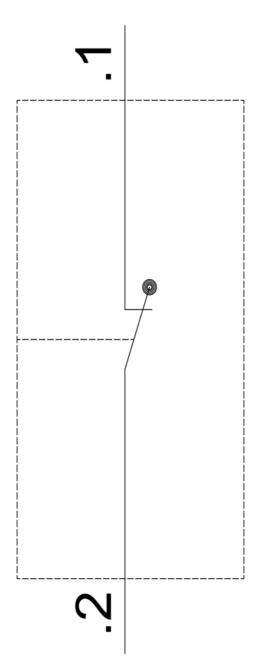
https://support.industry.siemens.com/cs/ww/en/ps/3RH1921-1CA01

Image database (product images, 2D dimension drawings, 3D models, device circuit diagrams, EPLAN macros, ...)

http://www.automation.siemens.com/bilddb/cax_de.aspx?mlfb=3RH1921-1CA01&lang=en







last modified: 11/30/2021 🖸