SIEMENS

Data sheet 3RH1921-1KA20



second lateral Auxiliary switch, 2 NO contacts, screw terminal, for contactors 3RT1

product brand name	SIRIUS
product category	Auxiliary switch
product designation	auxiliary switch
design of the product	second can be mounted laterally
product type designation	3RH19
suitability for use	Contactor relay and power contactor
General technical data	
size of contactor	S0
insulation voltage with degree of pollution 3 at AC rated value	500 V
surge voltage resistance rated value	6 kV
protection class IP on the front	IP20
mechanical service life (operating cycles) typical	10 000 000
electrical endurance (operating cycles) at AC-15 at 230 V typical	200 000
Substance Prohibitance (Date)	07/01/2006
number of NC contacts for auxiliary contacts	
• instantaneous contact	0
number of NO contacts for auxiliary contacts	
 instantaneous contact 	2
number of CO contacts of auxiliary contacts instantaneous contact	0
operational current of auxiliary contacts at AC-12	
● at 24 V	10 A
● at 230 V	10 A
operational current of auxiliary contacts at AC-14	
● at 125 V	6 A
● at 250 V	6 A
operational current of auxiliary contacts at AC-12 maximum	10 A
operational current of auxiliary contacts at AC-15	
● at 24 V	6 A
• at 230 V	6 A
• at 400 V	3 A
operational current of auxiliary contacts at DC-12	
• at 24 V	10 A
• at 110 V	3 A
• at 220 V	1 A
operational current with 2 current paths in series at DC-12	
• at 24 V rated value	10 A
at 60 V rated value	10 A
• at 110 V rated value	4 A
at 220 V rated value	2 A

at 440 V rated value	1.3 A	
at 440 V rated value operational current with 3 current paths in series at DC-12	1.0 A	
• at 24 V rated value	10 A	
at 60 V rated value	10 A	
at 100 V rated value at 110 V rated value	10 A	
at 220 V rated value	3.6 A	
	2.5 A	
• at 440 V rated value	Z.5 A	
operational current with 2 current paths in series at DC-13	40 A	
at 24 V rated value at 60 V rated value	10 A	
at 60 V rated value at 110 V rated value	3.5 A	
at 110 V rated value	1.3 A	
• at 220 V rated value	0.9 A	
at 440 V rated value	0.2 A	
operational current with 3 current paths in series at DC-13	40.4	
at 24 V rated value	10 A	
• at 60 V rated value	4.7 A	
• at 110 V rated value	3 A	
at 220 V rated value	1.2 A	
at 440 V rated value	0.5 A	
operational current of auxiliary contacts at DC-13		
• at 24 V	6 A	
• at 48 V	2 A	
● at 60 V	2 A	
• at 110 V	1 A	
● at 125 V	0.9 A	
• at 220 V	0.3 A	
• at 250 V	0.3 A	
contact reliability of auxiliary contacts	1 faulty switching per 100 million (17 V, 1 mA)	
Ambient conditions		
ambient temperature		
during operation	-25 +60 °C	
during storage	-55 +80 °C	
Safety related data		
product function		
 mirror contact according to IEC 60947-4-1 	Yes; with 3RT1	
 positively driven operation according to IEC 60947-5-1 	No	
contact reliability of auxiliary contacts	1 faulty switching per 100 million (17 V, 1 mA)	
nstallation/ mounting/ dimensions		
fastening method	snap-on mounting	
height	80 mm	
width	10 mm	
depth	71 mm	
Connections/ Terminals		
type of electrical connection for auxiliary and control circuit	screw-type terminals	
connectable conductor cross-section for auxiliary contacts		
solid or stranded	0.5 2.5 mm²	
finely stranded with core end processing	0.5 2.5 mm²	
type of connectable conductor cross-sections		
for auxiliary contacts		
— solid or stranded	2x (0.5 1.5 mm²), 2x (0.75 2.5 mm²)	
finely stranded with core end processing	2x (0.5 1.5 mm²), 2x (0.75 2.5 mm²)	
for AWG cables for auxiliary contacts	2x (20 16), 2x (18 14)	
AWG number as coded connectable conductor cross section for	20 14	
auxiliary contacts		
Approvals Certificates		
General Product Approval		Functional Safety/Safety of M chinery



Confirmation



<u>KC</u>



Type Examination Certificate

Declaration of Conformity

Test Certificates

Marine / Shipping





Special Test Certificate

Type Test Certificates/Test Report





Marine / Shipping

other









Confirmation

Special Test Certificate

Vibration and Shock

Further information

Siemens has decided to exit the Russian market (see here).

https://press.siemens.com/global/en/pressrelease/siemens-wind-down-russian-business

Siemens is working on the renewal of the current EAC certificates.

Please contact your local Siemens office on the status of validity of the EAC certification if you intend to import or offer to supply these products to an EAC relevant market (other than the sanctioned EAEU member states Russia or Belarus).

Information on the packaging

https://support.industry.siemens.com/cs/ww/en/view/109813875

Information- and Downloadcenter (Catalogs, Brochures,...)

https://www.siemens.com/ic10

Industry Mall (Online ordering system)

https://mall.industry.siemens.com/mall/en/en/Catalog/product?mlfb=3RH1921-1KA20

Cax online generator

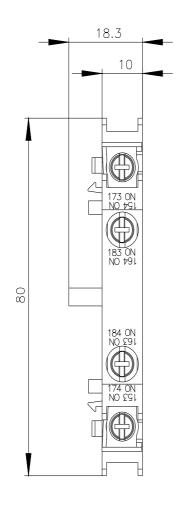
http://support.automation.siemens.com/WW/CAXorder/default.aspx?lang=en&mlfb=3RH1921-1KA20

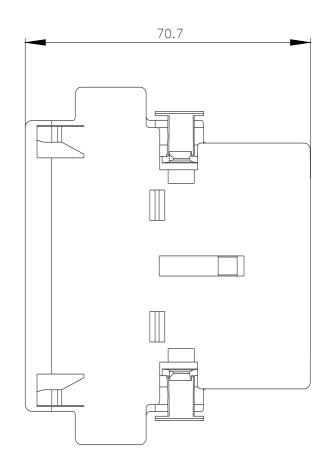
 ${\bf Service \& Support\ (Manuals,\ Certificates,\ Characteristics,\ FAQs,...)}$

https://support.industry.siemens.com/cs/ww/en/ps/3RH1921-1KA20

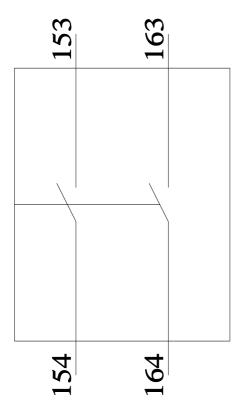
Image database (product images, 2D dimension drawings, 3D models, device circuit diagrams, EPLAN macros, ...)

 $\underline{\text{http://www.automation.siemens.com/bilddb/cax_de.aspx?mlfb=3RH1921-1KA20\&lang=en}}$

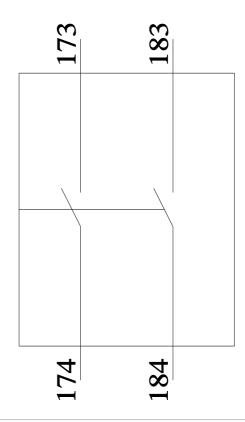




Links / left



Rechts / right



last modified: 11/30/2021 🖸

3RH19211KA20	
rage 3/3	3RH19211KA20 Page 5/5