## SIEMENS

## Data sheet

## 3LD2264-0TB51-0US2



SENTRON, Switch disconnector 3LD, main switch, 3-pole, lu: 32 A, Operating power / at AC-23 A at 400 V: 11.5 kW, molded-plastic encapsulation for inch cable gland, rotary operating mechanism, black

Model	
product brand name	SENTRON
product designation	Switch disconnector
design of the product	Main switch
display version for switch position indicator manual operation	1 ON - 0 OFF
type of switch	Molded-plastic enclosure for inch threaded joint
design of the actuating element	Short rotary knob
color of the actuating element	black
design of handle	rotary operating mechanism, black
type of the driving mechanism motor drive	No
General technical data	
number of poles	3
number of poles note	N + PE
size of switch disconnector	2
mechanical service life (operating cycles) typical	100 000
electrical endurance (operating cycles)	
• at AC-23 A at 690 V	6 000
operating frequency maximum	50 1/h
degree of pollution	3
Voltage	
insulation voltage rated value	690 V
surge voltage resistance rated value	6 kV
operating voltage	
at AC rated value	690 V
operating frequency rated value	
• minimum	50 Hz
• maximum	60 Hz
Protection class	
protection class IP	IP65
degree of protection NEMA rating	1, 4X, 12
protection class IP on the front	IP65
Dissipation	
power loss [W] for rated value of the current at AC in hot operating state per pole	1.8 W
Main circuit	
operational current	
• at AC-21 at 690 V rated value	32 A
• at AC-21 A at 240 V rated value	32 A
• at AC-21 A at 400 V rated value	32 A
• at AC-21 A at 440 V rated value	32 A

• at AC-23 A at 400 V rated value	22 A
operating power	
at AC-23 A at 240 V rated value	6 kW
at AC-23 A at 400 V rated value	12 kW
at AC-23 A at 440 V rated value	11.5 kW
at AC-23 A at 690 V rated value	12 kW
at AC-3 at 240 V rated value	5.5 kW
at AC-3 at 400 V rated value	10 kW
at AC-3 at 690 V rated value	9.5 kW
Auxiliary circuit	5.5 KW
number of CO contacts for auxiliary contacts	0
	0
number of NC contacts for auxiliary contacts	
number of NO contacts for auxiliary contacts	0
operating voltage of auxiliary contacts at AC maximum	500 V
continuous current of the auxiliary contact rated value	10 A
insulation voltage of the auxiliary switch rated value	500 V
Suitability	
suitability for use	
• main switch	Yes
• switch disconnector	Yes
EMERGENCY OFF switch	No
<ul> <li>safety switch</li> </ul>	Yes
maintenance/repair switch	Yes
Product details	
product feature can be locked into OFF position	Yes
accessories	
product extension optional	
motor drive	No
voltage trigger	No
number of connectable NC contacts for auxiliary contacts attachable maximum	3
number of connectable NO contacts for auxiliary contacts attachable maximum	5
number of connectable CO contacts for auxiliary contacts attachable maximum	0
number of bracket locks maximum	3
hasp thickness of the bracket locks	4 8 mm
Short circuit	
conditional short-circuit current with line-side fuse protection	
<ul> <li>at 690 V by gG fuse rated value</li> </ul>	50 kA
let-through current with closed switch	
<ul> <li>at 240 V for combination switch + gG fuse maximum</li> </ul>	4.5 kA
<ul> <li>at 440 V for combination switch + gG fuse maximum</li> </ul>	4.5 kA
<ul> <li>at 690 V for combination switch + gG fuse maximum</li> </ul>	5 kA
permissible	
I2t value with closed switch	
<ul> <li>at 240 V for combination switch + gG fuse maximum</li> </ul>	9 kA2.s
<ul> <li>at 440 V for combination switch + gG fuse maximum</li> </ul>	9 kA2.s
<ul> <li>at 690 V for combination switch + gG fuse maximum</li> </ul>	9 kA2.s
design of the fuse link	
• for short-circuit protection of the main circuit required	fuse gL/gG: 40 A
<ul> <li>for short-circuit protection of the auxiliary switch required</li> </ul>	fuse gL/gG: 10 A
operational current of upstream fuse rated value	40 A
according UL	
operational current at AC according to UL 508/UL 60947-4-1	32 A
rated value	
	600 V
rated value operating voltage at AC at 50/60 Hz according to UL 508/UL	600 V 20
rated value operating voltage at AC at 50/60 Hz according to UL 508/UL 60947-4-1 rated value active power [hp] at AC at 480 V according to UL 508/UL 60947-	
rated value operating voltage at AC at 50/60 Hz according to UL 508/UL 60947-4-1 rated value active power [hp] at AC at 480 V according to UL 508/UL 60947- 4-1 rated value active power [hp] at AC at 600 V according to UL 508/UL 60947-	20

508/UL 60947-4-1	-
continuous current of upstream fuse according to UL rated value	
type of fuse according to UL	
Connections	
AWG number as coded connectable conductor cross section solid	
• maximum	8
• minimum	14
type of connectable conductor cross-sections for copper conductor	-
• solid	1x (1,516mm²)
<ul> <li>finely stranded with core end processing</li> </ul>	1x (1,510mm²)
• stranded	1x (1,516mm²)
type of connectable conductor cross-sections for auxiliary contacts	
• solid	lateral auxiliary switch 2x (0,75 2,5mm²), 1x 4mm²; front auxiliary switch 1x (0,75 2,5mm²)
• finely stranded with core end processing	lateral auxiliary switch 2x (0,75 1,5mm²), 1x 2,5mm²; front auxiliary switch 1x 2,5mm²
• stranded	lateral auxiliary switch 2x (0,75 2,5mm <sup>2</sup> ), 1x 4mm <sup>2</sup> ; front auxiliary switch 1x (0,75 2,5mm <sup>2</sup> )
type of electrical connection	
<ul> <li>for main current circuit</li> </ul>	box terminal
<ul> <li>for auxiliary contacts</li> </ul>	connection terminals
Mechanical Design	
height	164 mm
width	100 mm
depth	118 mm
type of device	fixed mounting
fastening method	Complete unit in enclosure
fastening method	
<ul> <li>4-hole front mounting</li> </ul>	No
<ul> <li>front mounting with central attachment</li> </ul>	Yes
rail mounting	No
net weight	481 g
Environmental conditions	
ambient temperature during operation	
• minimum	-25 °C
• maximum	55 °C
ambient temperature during storage	
• minimum	-25 °C
• maximum	55 °C
General Product Approval	
Confirmation	Miscellaneous
CSA CCC	UL VDE
General Product Ap- Declaration of Conformity	Test Certificates
proval	
	Special Test Certific- Miscellaneous Miscellaneous
	ate
EG-Konf.	1
Marine / Shipping other	Environment



**Confirmation** 

**Miscellaneous** 

Environmental Confirmations

## Further information

Siemens has decided to exit the Russian market (see here).

https://press.siemens.com/global/en/pressrelease/siemens-wind-down-russian-business

Siemens is working on the renewal of the current EAC certificates.

Please contact your local Siemens office on the status of validity of the EAC certification if you intend to import or offer to supply these products to an EAC relevant market (other than the sanctioned EAEU member states Russia or Belarus).

Information on the packaging

https://support.industry.siemens.com/cs/ww/en/view/109813875

Information- and Downloadcenter (Catalogs, Brochures,...)

http://www.siemens.com/lowvoltage/catalogs

Industry Mall (Online ordering system)

https://mall.industry.siemens.com/mall/en/en/Catalog/product?mlfb=3LD2264-0TB51-0US2

Service&Support (Manuals, Certificates, Characteristics, FAQs,...)

https://support.industry.siemens.com/cs/ww/en/ps/3LD2264-0TB51-0US2

Image database (product images, 2D dimension drawings, 3D models, device circuit diagrams, ...)

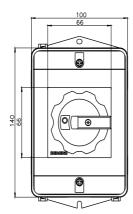
http://www.automation.siemens.com/bilddb/cax\_en.aspx?mlfb=3LD2264-0TB51-0US2

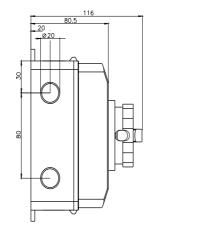
CAx-Online-Generator

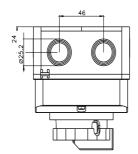
http://www.siemens.com/cax

**Tender specifications** 

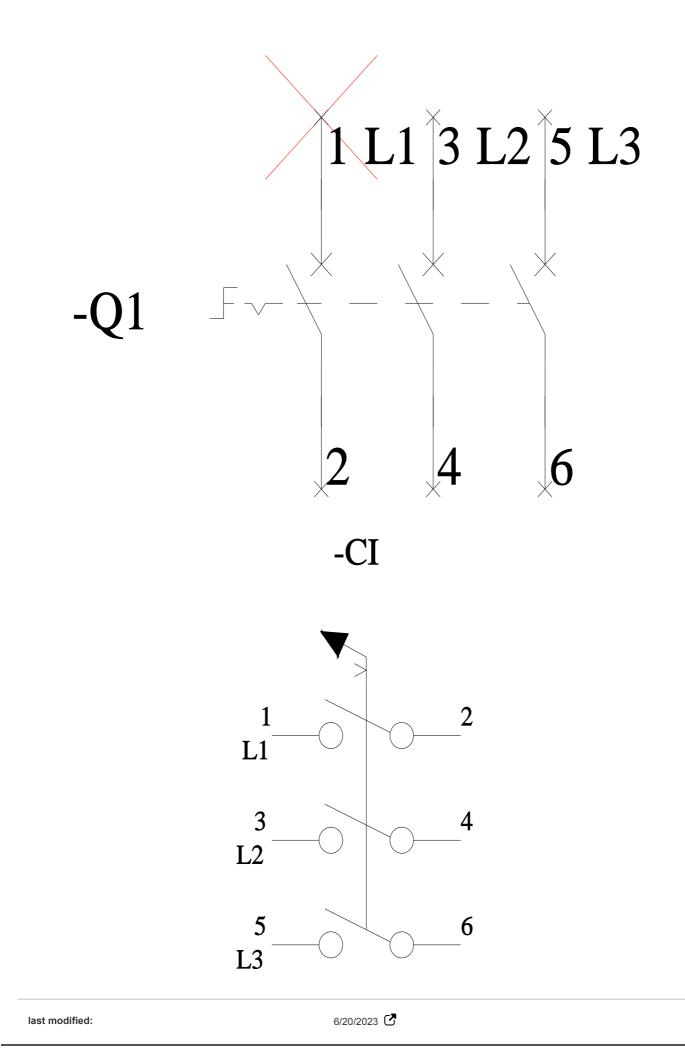
http://www.siemens.com/specifications







ø4.5



3LD22640TB510US2 Page 5/6

7/10/2023

Subject to change without notice © Copyright Siemens