SIEMENS

Data sheet

3SE5114-0LA00-1AE1



Basic switch for position switch 3SE51 Metal enclosure 40 mm according to EN 50041 with M12 connector, 5-pole, fixed 1 NO/2 NC quick action contacts (2 NC and PE connected) Max. 125 V, 4 A

product designation product type designation 3SE5 manufacturer's article number of the supplied switching contacts suitability for use safety switch Yes General technical data
manufacturer's article number ● of the supplied switching contacts suitability for use safety switch 3SE5000-0LA00 Yes
● of the supplied switching contacts 3SE5000-0LA00 Suitability for use safety switch Yes
suitability for use safety switch Yes
•
General technical data
product function positive opening Yes
insulation voltage rated value 125 V
degree of pollution class 3
surge voltage resistance rated value 1.5 kV
protection class IP IP66/IP67
shock resistance
• according to IEC 60068-2-27 30g / 11 ms
vibration resistance according to IEC 60068-2-6 0.35 mm/5g
mechanical service life (operating cycles) typical 15 000 000
thermal current 4 A
reference code according to IEC 81346-2
continuous current of the C characteristic MCB 1 A; for a short-circuit current smaller than 400 A
continuous current of the quick DIAZED fuse link 4 A; for a short-circuit current smaller than 400 A
continuous current of the DIAZED fuse link gG 4 A
active principle mechanical
repeat accuracy 0.05 mm
Substance Prohibitance (Date) 07/01/2006
minimum actuating force in directions of actuation 20 N
length of the sensor 99.7 mm
width of the sensor 40 mm
Ambient conditions
ambient temperature
• during operation -25 +85 °C
• during storage -40 +90 °C
explosion protection category for dust none
design of the switching contact mechanical
operating frequency rated value 50 60 Hz
number of NC contacts for auxiliary contacts 2
number of NO contacts for auxiliary contacts 1
operational current at AC-15
• at 24 V rated value 4 A
• at 125 V rated value 4 A
operational current at DC-13

 at 24 V rated value 	3 A			
• at 125 V rated value	0.55 A			
Enclosure				
design of the housing	block, narrow			
material of the enclosure	metal			
coating of the enclosure	cathodic dip coating			
design of the housing according to standard	Yes			
Drive Head				
design of the actuating element	Other, without, basic switch with plug			
design of the switching function	Positive opening with appropriate positive opening actuator head			
circuit principle	snap-action contacts			
number of switching contacts safety-related	2			
cable entry type	M12 plug			
design of plug-in connection	M12 plug, 5-pole: Pin 1 = terminal 21, Pin 2 = 22, Pin 3 = 31, Pin 4 = 32, Pin 5 = PU			
Installation/ mounting/ dimensions				
mounting position	any			
fastening method	screw fixing			
Connections/ Terminals				
type of electrical connection	M12 plug, fixed			
design of the interface for safety-related communication	without			
Communication/ Protocol				
design of the interface	without			
Certificates/ approvals				
	Functional			



Confirmation







Type Examination Certificate

Safety/Safety of Ma-

chinery

Declaration of Conformity

General Product Approval

Test Certificates

other





Type Test Certificates/Test Report Confirmation

Further information

Siemens has decided to exit the Russian market (see here).

https://press.siemens.com/global/en/pressrelease/siemens-wind-down-russian-business

Siemens is working on the renewal of the current EAC certificates.

Please contact your local Siemens office on the status of validity of the EAC certification if you intend to import or offer to supply these products to an EAC relevant market (other than the sanctioned EAEU member states Russia or Belarus).

Information on the packaging

https://support.industry.siemens.com/cs/ww/en/view/109813875

Information- and Downloadcenter (Catalogs, Brochures,...)

https://www.siemens.com/ic10

Industry Mall (Online ordering system)

https://mall.industry.siemens.com/mall/en/en/Catalog/product?mlfb=3SE5114-0LA00-1AE1

Cax online generator

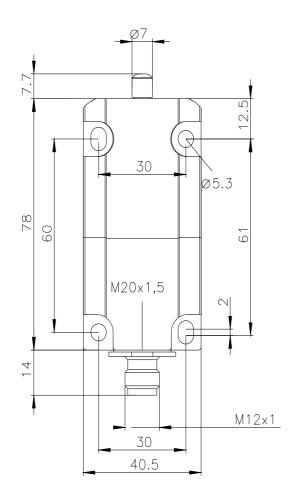
 $\underline{\text{http://support.automation.siemens.com/WW/CAXorder/default.aspx?lang=en\&mlfb=3SE5114-0LA00-1AE1}$

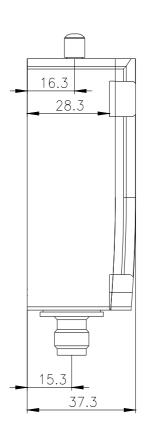
 $Service \& Support \ (Manuals, \ Certificates, \ Characteristics, \ FAQs, ...)$

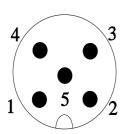
https://support.industry.siemens.com/cs/ww/en/ps/3SE5114-0LA00-1AE1

Image database (product images, 2D dimension drawings, 3D models, device circuit diagrams, EPLAN macros, ...)

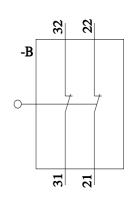
http://www.automation.siemens.com/bilddb/cax_de.aspx?mlfb=3SE5114-0LA00-1AE1&lang=en







1	BN = Brown	\rightarrow	21
2	WH = White	\rightarrow	22
3	BU = Blue	\rightarrow	31
4	BK = Black	\rightarrow	32
5	GN/YE = Green/Yellow	\rightarrow	(1)



last modified: 3/23/2022 ☑

