SIEMENS

Data sheet 3SE5232-0HD03



Position switch Plastic enclosure according to EN 50047, 31 mm Device connection 1 x (M20 x 1.5) 1 NO/1 NC quick action contacts integrated (not replaceable) Roller plunger, Form C with plastic roller 10 mm

product brand name	SIRIUS
product designation	Mechanical position switches
product type designation	3SE5
manufacturer's article number	
 of the supplied actuator head for position switches 	3SE5000-0AD03
suitability for use safety switch	Yes
General technical data	
product function positive opening	Yes
insulation voltage rated value	400 V
degree of pollution	class 3
surge voltage resistance rated value	6 kV
protection class IP	IP65
shock resistance	
 according to IEC 60068-2-27 	30g / 11 ms
vibration resistance	
• according to IEC 60068-2-6	0.35 mm/5g
mechanical service life (operating cycles) typical	15 000 000
electrical endurance (operating cycles) at AC-15 at 230 V typical	100 000
thermal current	10 A
material of the enclosure of the switch head	plastic
reference code according to IEC 81346-2	В
continuous current of the C characteristic MCB	1 A; for a short-circuit current smaller than 400 A
continuous current of the quick DIAZED fuse link	10 A; for a short-circuit current smaller than 400 A
continuous current of the DIAZED fuse link gG	6 A
active principle	mechanical
repeat accuracy	0.05 mm
Substance Prohibitance (Date)	07/01/2006
minimum actuating force in directions of actuation	20 N
length of the sensor	86 mm
width of the sensor	31 mm
Ambient conditions	
ambient temperature	
 during operation 	-25 +85 °C
during storage	-40 +90 °C
explosion protection category for dust	none
design of the switching contact	mechanical
operating frequency rated value	50 60 Hz
number of NC contacts for auxiliary contacts	1
number of NO contacts for auxiliary contacts	1

operational current at AC-15 • at 24 V rated value • at 120 V rated value • at 240 V rated value • at 240 V rated value • at 400 V rated value • at 400 V rated value Operational current at DC-13 • at 24 V rated value • at 125 V rated value • at 250 V rated value • at 400 V rated value Discovered Discovered Discovered Discovered Discovered Drive Head Drive Hea	
at 120 V rated value at 240 V rated value at 400 V rated value at 400 V rated value operational current at DC-13 at 24 V rated value at 125 V rated value at 250 V rated value at 400 V rated value at 400 V rated value billock, narrow at 400 V rated value billock, narrow material of the housing material of the enclosure design of the housing according to standard Drive Head design of the actuating element standard-compliant actuator head design of the switch head design of the switching function positive opening, circuit principle number of switching contacts safety-related cable entry type 1x (M20 x 1.5) Installation/ mounting/ dimensions	
at 240 V rated value at 400 V rated value operational current at DC-13 at 24 V rated value at 125 V rated value at 250 V rated value at 400 V rated value at 250 V rated value at 400 V rated value block, narrow material of the housing material of the enclosure design of the housing according to standard Drive Head design of the actuating element standard-compliant actuator head design of the switch head design of the switching function circuit principle number of switching contacts safety-related cable entry type 1x (M20 x 1.5) Installation/ mounting/ dimensions	
at 400 V rated value operational current at DC-13	
operational current at DC-13 • at 24 V rated value • at 125 V rated value • at 250 V rated value • at 400 V rated value • at 400 V rated value Coating of the housing material of the enclosure design of the housing according to standard Drive Head design of the actuating element standard-compliant actuator head shape of the switch head design of the switching function circuit principle number of switching contacts safety-related cable entry type 1x (M20 x 1.5) Installation/ mounting/ dimensions	
 at 24 V rated value at 125 V rated value at 250 V rated value at 400 V rated value block, narrow material of the enclosure coating of the enclosure design of the housing according to standard Drive Head design of the actuating element standard-compliant actuator head shape of the switch head design of the switching function positive opening, circuit principle number of switching contacts safety-related 1 (M20 x 1.5) Installation/ mounting/ dimensions 	
at 125 V rated value at 250 V rated value at 400 V rated value block, narrow material of the enclosure design of the enclosure coating of the enclosure design of the housing according to standard Drive Head design of the actuating element standard-compliant actuator head shape of the switch head design of the switching function circuit principle number of switching contacts safety-related cable entry type 1x (M20 x 1.5) Installation/ mounting/ dimensions	
at 250 V rated value at 400 V rated value at 400 V rated value color of the housing design of the housing material of the enclosure coating of the enclosure design of the housing according to standard Drive Head design of the actuating element standard-compliant actuator head shape of the switch head design of the switching function circuit principle number of switching contacts safety-related cable entry type Installation/ mounting/ dimensions	
● at 400 V rated value Enclosure design of the housing block, narrow material of the enclosure plastic coating of the enclosure Other types design of the housing according to standard Yes Drive Head design of the actuating element Roller plunger, plustandard-compliant actuator head EN 50047, design shape of the switch head roller design of the switching function positive opening, circuit principle snap-action containumber of switching contacts safety-related 1 cable entry type 1x (M20 x 1.5) Installation/ mounting/ dimensions	
design of the housing block, narrow material of the enclosure plastic coating of the enclosure Other types design of the housing according to standard Yes Drive Head Roller plunger, plastandard-compliant actuator head EN 50047, design shape of the switch head roller design of the switching function positive opening, circuit principle snap-action containumber of switching contacts safety-related 1 cable entry type 1x (M20 x 1.5) Installation/ mounting/ dimensions	
design of the housing material of the enclosure coating of the enclosure design of the housing according to standard Prive Head design of the actuating element standard-compliant actuator head shape of the switch head design of the switching function circuit principle number of switching contacts safety-related cable entry type lock, narrow plactic plactic plactic positic positic proper lock, narrow plactic positic positic positic proper lock, narrow plactic positic positic positic plunger, plactic EN 50047, design roller positive opening, circuit principle snap-action contact number of switching contacts safety-related lock, narrow plactic positic positic positive opening, snap-action contact safety-related lock, narrow plactic	
material of the enclosure coating of the enclosure design of the housing according to standard Pes Drive Head design of the actuating element standard-compliant actuator head shape of the switch head design of the switching function circuit principle number of switching contacts safety-related cable entry type Installation/ mounting/ dimensions	
coating of the enclosure design of the housing according to standard Pes Drive Head design of the actuating element standard-compliant actuator head shape of the switch head roller design of the switching function circuit principle number of switching contacts safety-related cable entry type 1x (M20 x 1.5) Installation/ mounting/ dimensions	
design of the housing according to standard Drive Head design of the actuating element standard-compliant actuator head shape of the switch head roller design of the switching function circuit principle number of switching contacts safety-related cable entry type 1x (M20 x 1.5) Installation/ mounting/ dimensions	
design of the actuating element standard-compliant actuator head EN 50047, design shape of the switch head roller design of the switching function circuit principle number of switching contacts safety-related cable entry type 1x (M20 x 1.5) Installation/ mounting/ dimensions	
design of the actuating element Roller plunger, plustandard-compliant actuator head Roller plunger, plustandard-compliant actuator head shape of the switch head roller design of the switching function positive opening, snap-action contains circuit principle snap-action contains number of switching contacts safety-related 1 cable entry type 1x (M20 x 1.5) Installation/ mounting/ dimensions	
standard-compliant actuator head shape of the switch head design of the switching function circuit principle number of switching contacts safety-related cable entry type 1x (M20 x 1.5) Installation/ mounting/ dimensions	
shape of the switch head roller design of the switching function positive opening, circuit principle snap-action conta number of switching contacts safety-related 1 cable entry type 1x (M20 x 1.5) Installation/ mounting/ dimensions	stic roller
design of the switching function positive opening, circuit principle snap-action contact number of switching contacts safety-related 1 cable entry type 1x (M20 x 1.5) Installation/ mounting/ dimensions	C
circuit principle snap-action contacts number of switching contacts safety-related 1 cable entry type 1x (M20 x 1.5) Installation/ mounting/ dimensions	
number of switching contacts safety-related 1 cable entry type 1x (M20 x 1.5) Installation/ mounting/ dimensions	ntegrated
cable entry type 1x (M20 x 1.5) Installation/ mounting/ dimensions	cts
Installation/ mounting/ dimensions	
mounting position	
mounting position any	
fastening method screw fixing	
Connections/ Terminals	
type of electrical connection screw-type termin	als
type of connectable conductor cross-sections	
• solid 1x (0.5 1.5 mm	²), 2x (0.5 0.75 mm²)
• finely stranded with core end processing 1x (0.5 1.5 mm	²), 2x (0.5 0.75 mm²)
• for AWG cables solid 1x (20 16), 2x	20 18)
• for AWG cables stranded 1x (20 16), 2x	20 18)
design of the interface for safety-related communication without	
Communication/ Protocol	
design of the interface without	
Certificates/ approvals	

General Product Approval

Functional Safety/Safety of Machinery



Confirmation







Type Examination Certificate

Declaration of Conformity

Test Certificates

other





Type Test Certificates/Test Report

Confirmation

Further information

Siemens has decided to exit the Russian market (see here).

https://press.siemens.com/global/en/pressrelease/siemens-wind-down-russian-business

Siemens is working on the renewal of the current EAC certificates.

Please contact your local Siemens office on the status of validity of the EAC certification if you intend to import or offer to supply these products to an EAC relevant market (other than the sanctioned EAEU member states Russia or Belarus).

Information on the packaging

https://support.industry.siemens.com/cs/ww/en/view/109813875

Information- and Downloadcenter (Catalogs, Brochures,...)

https://www.siemens.com/ic10

Industry Mall (Online ordering system)

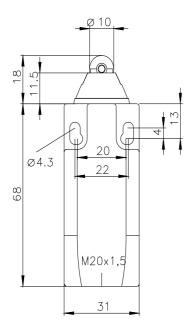
https://mall.industry.siemens.com/mall/en/en/Catalog/product?mlfb=3SE5232-0HD03

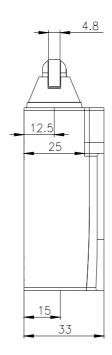
Cax online generator

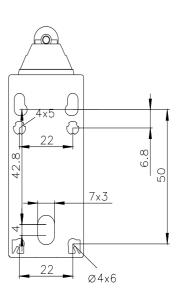
http://support.automation.siemens.com/WW/CAXorder/default.aspx?lang=en&mlfb=3SE5232-0HD03

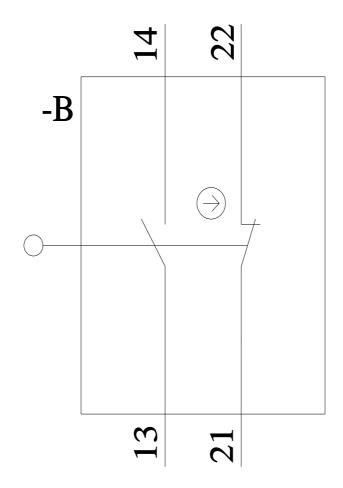
Service&Support (Manuals, Certificates, Characteristics, FAQs,...) https://support.industry.siemens.com/cs/ww/en/ps/3SE5232-0HD03

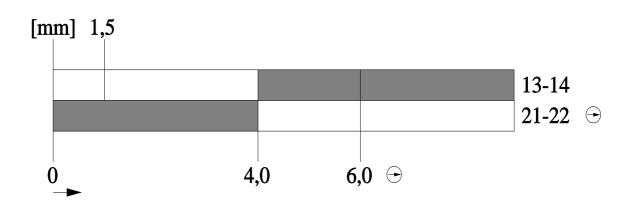
Image database (product images, 2D dimension drawings, 3D models, device circuit diagrams, EPLAN macros, ...) http://www.automation.siemens.com/bilddb/cax_de.aspx?mlfb=3SE5232-0HD03&lang=en











last modified: 3/23/2022 🖸