SIEMENS

Data sheet

US2:30DUCC32A2VF



2-speed 3-phase motor starter Size 1 One winding consequent pole Constant or variable torque Solid-state overload relays Low SPD OLR range 3-12A High SPD OLR range 3-12A 110V 50HZ / 120V 60HZ coil Enclosure NEMA type (open) No enclosure

product brand name	Class 30	
design of the product	Full-voltage two speed motor starter	
special product feature	ESP200 overload relay	
General technical data		
weight [lb]	8 lb	
Height x Width x Depth [in]	7 × 10 × 3 in	
touch protection against electrical shock	Not finger-safe	
installation altitude [ft] at height above sea level maximum	6560 ft	
ambient temperature [°F]		
during storage	-22 +149 °F	
during operation	-4 +104 °F	
ambient temperature		
during storage	-30 +65 °C	
during operation	-20 +40 °C	
country of origin	Mexico	
Horsepower ratings		
yielded mechanical performance [hp] for 3-phase AC motor		
• at 200/208 V rated value	2 hp	
• at 220/230 V rated value	2 hp	
• at 460/480 V rated value	5 hp	
• at 575/600 V rated value	5 hp	
Contactor		
size of contactor	NEMA controller size 1	
number of NO contacts for main contacts	6	
operating voltage for main current circuit at AC at 60 Hz maximum	600 V	
operational current at AC at 600 V rated value	27 A	
mechanical service life (operating cycles) of the main contacts typical	1000000	
Auxiliary contact		
number of NC contacts at contactor for auxiliary contacts	2	
number of NO contacts at contactor for auxiliary contacts	2	
number of total auxiliary contacts maximum	8	
contact rating of auxiliary contacts of contactor according to UL	345VA@115VAC / 768VA@240VAC	
Coil		
type of voltage of the control supply voltage	AC	
control supply voltage		
• at AC at 50 Hz rated value	110 V	
• at AC at 60 Hz rated value	120 V	
holding power at AC minimum	8 W	
apparent pick-up power of magnet coil at AC	218 VA	

apparent holding power of magnet coil at AC	25 VA
operating range factor control supply voltage rated value of	01
magnet coil	
percental drop-out voltage of magnet coil related to the input voltage	50 %
ON-delay time	19 29 ms
OFF-delay time	10 24 ms
Overload relay	
product function	
 overload protection 	Yes
 phase failure detection 	Yes
 asymmetry detection 	Yes
 ground fault detection 	Yes
test function	Yes
external reset	No
reset function	Manual, automatic and remote
trip class	CLASS 5 / 10 / 20 (factory set) / 30
adjustable current response value current of overload relay	
 for low rotational speed 	3 12 A
 for high rotational speed 	3 12 A
tripping time at phase-loss maximum	3 s
relative repeat accuracy	1 %
product feature protective coating on printed-circuit board	Yes
number of NC contacts of auxiliary contacts of overload relay	1
number of NO contacts of auxiliary contacts of overload relay	1
operational current of auxiliary contacts of overload relay	
• at AC at 600 V	5 A
• at DC at 250 V	1 A
contact rating of auxiliary contacts of overload relay according to UL	5
insulation voltage (Ui)	
 with single-phase operation at AC rated value 	600 V
 with multi-phase operation at AC rated value 	300 V
with multi-phase operation at AC rated value Enclosure	300 ∨
Enclosure degree of protection NEMA rating	300 V Open device (no enclosure)
Enclosure	
Enclosure degree of protection NEMA rating	
Enclosure degree of protection NEMA rating Mounting/wiring	Open device (no enclosure)
Enclosure degree of protection NEMA rating Mounting/wiring mounting position	Open device (no enclosure) vertical
Enclosure degree of protection NEMA rating Mounting/wiring mounting position fastening method	Open device (no enclosure) vertical Surface mounting and installation Screw-type terminals 35 35 lbf-in
Enclosure degree of protection NEMA rating Mounting/wiring mounting position fastening method type of electrical connection for supply voltage line-side	Open device (no enclosure) vertical Surface mounting and installation Screw-type terminals
Enclosure degree of protection NEMA rating Mounting/wiring mounting position fastening method type of electrical connection for supply voltage line-side tightening torque [lbf-in] for supply type of connectable conductor cross-sections at line-side for	Open device (no enclosure) vertical Surface mounting and installation Screw-type terminals 35 35 lbf-in
Enclosure degree of protection NEMA rating Mounting/wiring mounting position fastening method type of electrical connection for supply voltage line-side tightening torque [lbf·in] for supply type of connectable conductor cross-sections at line-side for AWG cables single or multi-stranded	Open device (no enclosure) vertical Surface mounting and installation Screw-type terminals 35 35 lbf-in 1
Enclosure degree of protection NEMA rating Mounting/wiring mounting position fastening method type of electrical connection for supply voltage line-side tightening torque [lbf-in] for supply type of connectable conductor cross-sections at line-side for AWG cables single or multi-stranded temperature of the conductor for supply maximum permissible material of the conductor for supply type of electrical connection for load-side outgoing feeder	Open device (no enclosure) vertical Surface mounting and installation Screw-type terminals 35 35 lbf-in 1 75 °C AL or CU Screw-type terminals
Enclosure degree of protection NEMA rating Mounting/wiring mounting position fastening method type of electrical connection for supply voltage line-side tightening torque [lbf-in] for supply type of connectable conductor cross-sections at line-side for AWG cables single or multi-stranded temperature of the conductor for supply maximum permissible material of the conductor for supply	Open device (no enclosure) vertical Surface mounting and installation Screw-type terminals 35 35 lbf-in 1 75 °C AL or CU
Enclosure degree of protection NEMA rating Mounting/wiring mounting position fastening method type of electrical connection for supply voltage line-side tightening torque [lbf-in] for supply type of connectable conductor cross-sections at line-side for AWG cables single or multi-stranded temperature of the conductor for supply maximum permissible material of the conductor for supply type of electrical connection for load-side outgoing feeder tightening torque [lbf-in] for load-side outgoing feeder type of connectable conductor cross-sections for AWG cables for load-side outgoing feeder single or multi-stranded	Open device (no enclosure) vertical Surface mounting and installation Screw-type terminals 35 35 lbf-in 1 75 °C AL or CU Screw-type terminals 35 35 lbf-in 1 75 °C AL or CU Screw-type terminals 35 35 lbf-in 1 1
Enclosure degree of protection NEMA rating Mounting/wiring mounting position fastening method type of electrical connection for supply voltage line-side tightening torque [lbf-in] for supply type of connectable conductor cross-sections at line-side for AWG cables single or multi-stranded temperature of the conductor for supply maximum permissible material of the conductor for supply type of electrical connection for load-side outgoing feeder tightening torque [lbf-in] for load-side outgoing feeder type of connectable conductor cross-sections for AWG cables	Open device (no enclosure) vertical Surface mounting and installation Screw-type terminals 35 35 lbf-in 1 75 °C AL or CU Screw-type terminals 35 35 lbf-in 1 75 °C AL or CU Screw-type terminals 35 35 lbf-in 1 75 °C
Enclosure degree of protection NEMA rating Mounting/wiring mounting position fastening method type of electrical connection for supply voltage line-side tightening torque [lbf-in] for supply type of connectable conductor cross-sections at line-side for AWG cables single or multi-stranded temperature of the conductor for supply maximum permissible material of the conductor for supply type of electrical connection for load-side outgoing feeder tightening torque [lbf-in] for load-side outgoing feeder type of connectable conductor cross-sections for AWG cables for load-side outgoing feeder single or multi-stranded temperature of the conductor for load-side outgoing feeder type at connectable conductor for load-side outgoing feeder type at connectable conductor for load-side outgoing feeder maximum permissible material of the conductor for load-side outgoing feeder	Open device (no enclosure) vertical Surface mounting and installation Screw-type terminals 35 35 lbf-in 1 75 °C AL or CU Screw-type terminals 35 35 lbf-in 1 75 °C AL or CU Screw-type terminals 35 35 lbf-in 1 75 °C AL or CU
Enclosure degree of protection NEMA rating Mounting/wiring mounting position fastening method type of electrical connection for supply voltage line-side tightening torque [lbf-in] for supply type of connectable conductor cross-sections at line-side for AWG cables single or multi-stranded temperature of the conductor for supply maximum permissible material of the conductor for supply type of electrical connection for load-side outgoing feeder tightening torque [lbf-in] for load-side outgoing feeder tightening torque [lbf-in] for load-side outgoing feeder type of connectable conductor cross-sections for AWG cables for load-side outgoing feeder single or multi-stranded temperature of the conductor for load-side outgoing feeder maximum permissible material of the conductor for load-side outgoing feeder type of electrical connection for load-side outgoing feeder maximum permissible material of the conductor for load-side outgoing feeder type of electrical connection of magnet coil	Open device (no enclosure) vertical Surface mounting and installation Screw-type terminals 35 35 lbf-in 1 75 °C AL or CU Screw-type terminals 35 35 lbf-in 1 75 °C AL or CU Screw-type terminals 35 35 lbf-in 1 Screw-type terminals Screw-type terminals Screw-type terminals
Enclosure degree of protection NEMA rating Mounting/wiring mounting position fastening method type of electrical connection for supply voltage line-side tightening torque [lbf-in] for supply type of connectable conductor cross-sections at line-side for AWG cables single or multi-stranded temperature of the conductor for supply maximum permissible material of the conductor for supply type of electrical connection for load-side outgoing feeder tightening torque [lbf-in] for load-side outgoing feeder tightening torque [lbf-in] for load-side outgoing feeder type of connectable conductor cross-sections for AWG cables for load-side outgoing feeder single or multi-stranded temperature of the conductor for load-side outgoing feeder type of connectable conductor for load-side outgoing feeder type of connectable conductor for load-side outgoing feeder type of the conductor for load-side outgoing feeder maximum permissible material of the conductor for load-side outgoing feeder type of electrical connection of magnet coil tightening torque [lbf-in] at magnet coil	Open device (no enclosure) vertical Surface mounting and installation Screw-type terminals 35 35 lbf-in 1 75 °C AL or CU Screw-type terminals 35 35 lbf-in 1 75 °C AL or CU Screw-type terminals 35 35 lbf-in 1 75 °C AL or CU Screw-type terminals 35 12 lbf-in
Enclosure degree of protection NEMA rating Mounting/wiring mounting position fastening method type of electrical connection for supply voltage line-side tightening torque [lbf-in] for supply type of connectable conductor cross-sections at line-side for AWG cables single or multi-stranded temperature of the conductor for supply maximum permissible material of the conductor for supply type of electrical connection for load-side outgoing feeder tightening torque [lbf-in] for load-side outgoing feeder tightening torque [lbf-in] for load-side outgoing feeder type of connectable conductor cross-sections for AWG cables for load-side outgoing feeder single or multi-stranded temperature of the conductor for load-side outgoing feeder maximum permissible material of the conductor for load-side outgoing feeder type of electrical connection for load-side outgoing feeder maximum permissible material of the conductor for load-side outgoing feeder type of electrical connection of magnet coil	Open device (no enclosure) vertical Surface mounting and installation Screw-type terminals 35 35 lbf-in 1 75 °C AL or CU Screw-type terminals 35 35 lbf-in 1 75 °C AL or CU Screw-type terminals 35 35 lbf-in 1 75 °C AL or CU Screw-type terminals 5 12 lbf-in 2
Enclosure degree of protection NEMA rating Mounting/wiring mounting position fastening method type of electrical connection for supply voltage line-side tightening torque [lbf-in] for supply type of connectable conductor cross-sections at line-side for AWG cables single or multi-stranded temperature of the conductor for supply maximum permissible material of the conductor for supply type of electrical connection for load-side outgoing feeder tightening torque [lbf-in] for load-side outgoing feeder type of connectable conductor cross-sections for AWG cables for load-side outgoing feeder single or multi-stranded temperature of the conductor for load-side outgoing feeder type of connectable conductor for load-side outgoing feeder maximum permissible material of the conductor for load-side outgoing feeder type of electrical connection of magnet coil tightening torque [lbf-in] at magnet coil type of connectable conductor cross-sections of magnet coil for	Open device (no enclosure) vertical Surface mounting and installation Screw-type terminals 35 35 lbf-in 1 75 °C AL or CU Screw-type terminals 35 35 lbf-in 1 75 °C AL or CU Screw-type terminals 35 35 lbf-in 1 75 °C AL or CU Screw-type terminals 35 12 lbf-in
Enclosure degree of protection NEMA rating Mounting/wiring mounting position fastening method type of electrical connection for supply voltage line-side tightening torque [lbf-in] for supply type of connectable conductor cross-sections at line-side for AWG cables single or multi-stranded temperature of the conductor for supply maximum permissible material of the conductor for supply type of electrical connection for load-side outgoing feeder tightening torque [lbf-in] for load-side outgoing feeder type of connectable conductor cross-sections for AWG cables for load-side outgoing feeder single or multi-stranded temperature of the conductor for load-side outgoing feeder type of connectable conductor for load-side outgoing feeder maximum permissible material of the conductor for load-side outgoing feeder type of electrical connection of magnet coil tightening torque [lbf-in] at magnet coil type of connectable conductor cross-sections of magnet coil for AWG cables single or multi-stranded temperature of the conductor at magnet coil maximum	Open device (no enclosure) vertical Surface mounting and installation Screw-type terminals 35 35 lbf-in 1 75 °C AL or CU Screw-type terminals 35 35 lbf-in 1 75 °C AL or CU Screw-type terminals 35 35 lbf-in 1 75 °C AL or CU Screw-type terminals 5 12 lbf-in 2
Enclosure degree of protection NEMA rating Mounting/wiring mounting position fastening method type of electrical connection for supply voltage line-side tightening torque [lbf-in] for supply type of connectable conductor cross-sections at line-side for AWG cables single or multi-stranded temperature of the conductor for supply maximum permissible material of the conductor for supply type of electrical connection for load-side outgoing feeder tightening torque [lbf-in] for load-side outgoing feeder tightening torque [lbf-in] for load-side outgoing feeder type of connectable conductor cross-sections for AWG cables for load-side outgoing feeder single or multi-stranded temperature of the conductor for load-side outgoing feeder maximum permissible material of the conductor for load-side outgoing feeder type of electrical connection of magnet coil type of electrical connection of magnet coil type of connectable conductor cross-sections of magnet coil for AWG cables single or multi-stranded temperature of the conductor at magnet coil maximum permissible	Open device (no enclosure) vertical Surface mounting and installation Screw-type terminals 35 35 lbf-in 1 75 °C AL or CU Screw-type terminals 35 35 lbf-in 1 75 °C AL or CU Screw-type terminals 35 35 lbf-in 1 75 °C AL or CU Screw-type terminals 5 12 lbf-in 2 75 °C
Enclosure degree of protection NEMA rating Mounting/wiring mounting position fastening method type of electrical connection for supply voltage line-side tightening torque [lbf-in] for supply type of connectable conductor cross-sections at line-side for AWG cables single or multi-stranded temperature of the conductor for supply maximum permissible material of the conductor for supply type of electrical connection for load-side outgoing feeder tightening torque [lbf-in] for load-side outgoing feeder type of connectable conductor cross-sections for AWG cables for load-side outgoing feeder single or multi-stranded temperature of the conductor for load-side outgoing feeder type of connectable conductor for load-side outgoing feeder maximum permissible material of the conductor for load-side outgoing feeder type of electrical connection of magnet coil tightening torque [lbf-in] at magnet coil type of connectable conductor at magnet coil maximum permissible material of the conductor at magnet coil material of the conductor at magnet coil	Open device (no enclosure) vertical Surface mounting and installation Screw-type terminals 35 35 lbf-in 1 75 °C AL or CU Screw-type terminals 35 35 lbf-in 1 75 °C AL or CU Screw-type terminals 35 35 lbf-in 1 75 °C AL or CU Screw-type terminals 5 12 lbf-in 2 75 °C CU Screw-type terminals 1 2 75 °C CU Screw-type terminals 10 15 lbf-in
Enclosure degree of protection NEMA rating Mounting/wiring mounting position fastening method type of electrical connection for supply voltage line-side tightening torque [lbf-in] for supply type of connectable conductor cross-sections at line-side for AWG cables single or multi-stranded temperature of the conductor for supply maximum permissible material of the conductor for supply type of electrical connection for load-side outgoing feeder tightening torque [lbf-in] for load-side outgoing feeder type of connectable conductor cross-sections for AWG cables for load-side outgoing feeder single or multi-stranded temperature of the conductor for load-side outgoing feeder type of connectable conductor for load-side outgoing feeder maximum permissible material of the conductor for load-side outgoing feeder type of electrical connection of magnet coil tightening torque [lbf-in] at magnet coil type of connectable conductor at magnet coil maximum permissible material of the conductor at magnet coil type of electrical connection for auxiliary contacts	Open device (no enclosure) vertical Surface mounting and installation Screw-type terminals 35 35 lbf-in 1 75 °C AL or CU Screw-type terminals 35 35 lbf-in 1 75 °C AL or CU Screw-type terminals 35 35 lbf-in 1 75 °C AL or CU Screw-type terminals 5 12 lbf-in 2 75 °C CU Screw-type terminals 5 12 lbf-in 2 75 °C CU Screw-type terminals

material of the conductor at contactor for auxiliary contacts	CU
type of electrical connection at overload relay for auxiliary contacts	Screw-type terminals
tightening torque [lbf-in] at overload relay for auxiliary contacts	7 10 lbf·in
type of connectable conductor cross-sections at overload relay for AWG cables for auxiliary contacts single or multi-stranded	2
temperature of the conductor at overload relay for auxiliary contacts maximum permissible	75 °C
material of the conductor at overload relay for auxiliary contacts	CU
Short-circuit current rating	
design of the fuse link for short-circuit protection of the main circuit required	10
design of the short-circuit trip	Thermal magnetic circuit breaker
maximum short-circuit current breaking capacity (Icu)	
• at 240 V	14 kA
• at 480 V	10 kA
• at 600 V	10 kA
certificate of suitability	NEMA ICS 2; UL 508; CSA 22.2, No.14
Further information	

Further information

Industrial Controls - Product Overview (Catalogs, Brochures,...)

www.usa.siemens.com/iccatalog

Industry Mall (Online ordering system)

https://mall.industry.siemens.com/mall/en/us/Catalog/product?mlfb=US2:30DUCC32A2VF

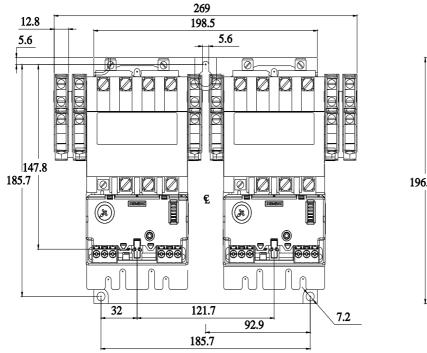
Service&Support (Manuals, Certificates, Characteristics, FAQs,...)

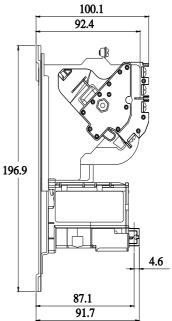
https://support.industry.siemens.com/cs/US/en/ps/US2:30DUCC32A2VF

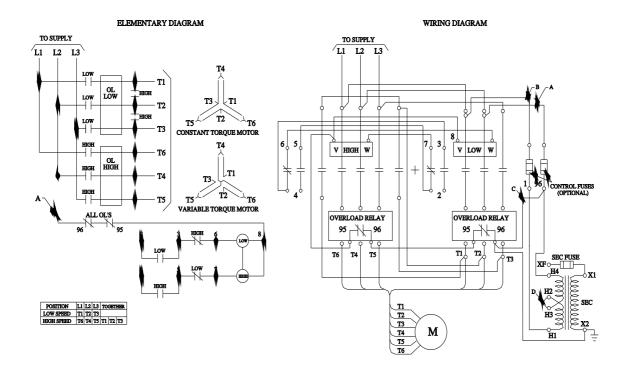
Image database (product images, 2D dimension drawings, 3D models, device circuit diagrams, EPLAN macros, ...) http://www.automation.siemens.com/bilddb/cax_de.aspx?mlfb=US2:30DUCC32A2VF&lang=en

Certificates/approvals

https://support.industry.siemens.com/cs/US/en/ps/US2:30DUCC32A2VF/certificate







D46590004

last modified:

12/3/2022 🖸