SIEMENS

Data sheet

3SU1803-0AB00-2AB1



Enclosure for command devices, 22 mm, round, Enclosure material plastic, enclosure top part gray, 3 control points plastic, C=Indicator light clear, label LED 24 V, screw terminal, B=Pushbutton green, label: 1, 1 NO, screw terminal, A=Pushbutton red, label: O, 1 NC, screw terminal, floor mounting, 1xM20 each on top and bottom, Labels enclosed

\oplus	
product brand name	SIRIUS ACT
product designation	Enclosures
product type designation	3SU1
equipment of commanding and signaling device	A = Pushbutton / B = Pushbutton / C = Indicator light
manufacturer's article number	
 of supplied contact module 	A1 = 3SU1400-2AA10-1CA0 / B2 = 3SU1400-2AA10-1BA0
 of supplied contact module at the command point A 1 	<u>3SU1400-2AA10-1CA0</u>
 of supplied contact module at the command point B 2 	<u>3SU1400-2AA10-1BA0</u>
 of supplied LED module 	C3 = 3SU1401-2BB60-1AA0
 of supplied LED module at the command point C 	<u>3SU1401-2BB60-1AA0</u>
 of the supplied holder 	A = 3SU1500-0AA10-0AA0, B =3SU1500-0AA10-0AA0, C = 3SU1500-0AA10- 0AA0
 of the supplied holder at the command point A 	<u>3SU1500-0AA10-0AA0</u>
 of the supplied holder at the command point B 	<u>3SU1500-0AA10-0AA0</u>
 of the supplied holder at the command point C 	<u>3SU1500-0AA10-0AA0</u>
 of the supplied actuator 	A = 3SU1000-0AB20-0AA0 / B = 3SU1000-0AB40-0AA0
 of the supplied actuator at the command point A 	<u>3SU1000-0AB20-0AA0</u>
 of the supplied actuator at the command point B 	<u>3SU1000-0AB40-0AA0</u>
 of the supplied actuator at the command point C 	<u>3SU1001-6AA60-0AA0</u>
 of supplied repeater 	C = 3SU1001-6AA60-0AA0
 of supplied empty enclosure 	<u>3SU1803-0AA00-0AB1</u>
of supplied accessory	A = 3SU1900-0AF16-0QA0, B = 3SU1900-0AF16-0QB0, C = 3SU1900-0AF16- 0AA0
 of the supplied accessories at the command point A 	<u>3SU1900-0AF16-0QA0</u>
 of the supplied accessories at the command point B 	3SU1900-0AF16-0QB0
 of the supplied accessories at the command point C 	<u>3SU1900-0AF16-0AA0</u>
Enclosure	
design of the housing	with recess for label
shape of the enclosure front	rectangular
material of the enclosure	plastic
number of command points	3
product component	
EMERGENCY STOP device	No
protective collar	No
color of the enclosure top part	grey
delivery state	
• as a kit	No
 pre-wired on strip terminal 	No
fastening method of the enclosure	Vertical
Actuator	
design of the actuating element	Pushbutton / pushbutton / indicator light

	No
suitability for use EMERGENCY OFF switch	No
product feature lockout	No
product extension optional light source	Yes
color of the actuating element	A = red / B = green / C = clear
material of the actuating element	plastic
shape of the actuating element	round
number of contact modules	2
type of unlocking device	A = none / B = none / C = none
Front ring	
product component front ring	Yes
design of the front ring	Standard
material of the front ring	plastic
color of the front ring	black
Holder	
material of the holder	Plastic
Display	
number of LED modules	1
General technical data	
product function	
positive opening	Yes
EMERGENCY OFF function	No
EMERGENCY STOP function	No
protection class IP	IP66, IP67, IP69(IP69K)
degree of protection NEMA rating	1, 2, 3, 3R, 4, 4X, 12K, 13
shock resistance	
 according to IEC 60068-2-27 	sinusoidal half-wave 15g / 11 ms
 for railway applications according to EN 61373 	Category 1, Class B
vibration resistance	
 according to IEC 60068-2-6 	10 500 Hz: 5g
 for railway applications according to EN 61373 	Category 1, Class B
reference code according to IEC 81346-2	S
continuous current of the C characteristic MCB	10 A; for a short-circuit current smaller than 400 A
continuous current of the quick DIAZED fuse link	10 A
continuous current of the DIAZED fuse link gG	10 A
Substance Prohibitance (Date)	10/01/2014
operating voltage	
• at AC	
— at 50 Hz rated value	24 24 V
— at 60 Hz rated value	24 24 V
• at DC rated value	24 24 V
Communication/ Protocol	
design of the interface for communication	without
Auxiliary circuit	
design of the contact of auxiliary contacts	Silver alloy
number of NC contacts for auxiliary contacts	1
number of NO contacts for auxiliary contacts	1
Connections/ Terminals	
type of electrical connection of modules and accessories	Screw-type terminal
type of electrical connection or modules and accessories	Cable routing above and below, both 1 x M20
tightening torque of the screws in the bracket	1 1.2 N·m
tightening torque of fixing screws in the enclosure cover	1.5 1.7 N·m
tightening torque with screw-type terminals	0.8 0.9 N·m
light intensity	900 1 400 mcd
Ambient conditions	
ambient temperature	25 ±70 °C
 during operation during storage 	-25 +70 °C
	-40 +80 °C
	2M6 202 2D2 2K6 (with roleting on humidity of 40 050/ second as 1'
environmental category during operation according to IEC 60721	3M6, 3S2, 3B2, 3K6 (with relative air humidity of 10 95%, no condensation in operation permitted for all devices behind front panel)

Installation/ mounting/ dimensions		
fastening method of modules and accessories	Floor mounting	
height	154 mm	
width	85 mm	
depth	75.8 mm	
shape of the installation opening	round	
Accessories		
number of labels	3	
marking of the name plate for command devices	A = O / B = I / C = without inscription	
color of the label	A = black / B = black / C = black	
number of inscription plates	0	
Certificates/ approvals		

General Product Approval

Confirmation







 Declaration of Conformity
 Test Certificates
 Marine / Shipping

 USG
 Special Test Certificate
 Type Test Certificates/Test Report
 Image: Configure Configure

Further information

Siemens has decided to exit the Russian market (see here).

https://press.siemens.com/global/en/pressrelease/siemens-wind-down-russian-business

Siemens is working on the renewal of the current EAC certificates.

Please contact your local Siemens office on the status of validity of the EAC certification if you intend to import or offer to supply these products to an EAC relevant market (other than the sanctioned EAEU member states Russia or Belarus).

Information on the packaging

https://support.industry.siemens.com/cs/ww/en/view/109813875

Information- and Downloadcenter (Catalogs, Brochures,...)

https://www.siemens.com/ic10

Industry Mall (Online ordering system)

https://mall.industry.siemens.com/mall/en/en/Catalog/product?mlfb=3SU1803-0AB00-2AB1

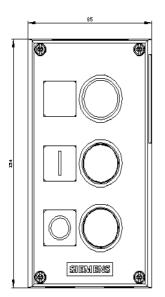
Cax online generator

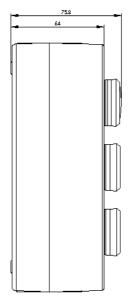
http://support.automation.siemens.com/WW/CAXorder/default.aspx?lang=en&mlfb=3SU1803-0AB00-2AB1

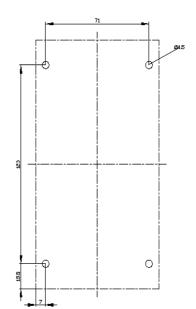
Service&Support (Manuals, Certificates, Characteristics, FAQs,...)

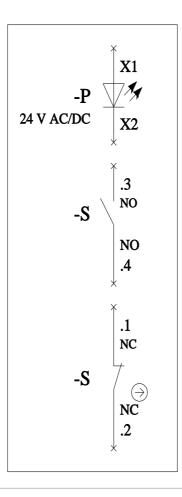
https://support.industry.siemens.com/cs/ww/en/ps/3SU1803-0AB00-2AB1

Image database (product images, 2D dimension drawings, 3D models, device circuit diagrams, EPLAN macros, ...) http://www.automation.siemens.com/bilddb/cax_de.aspx?mlfb=3SU1803-0AB00-2AB1&lang=en









last modified:

1/26/2022 🖸