## SIEMENS

## Data sheet

## 3SU1150-7BE88-1QA0-Z X90



Coordinate switch, 22 mm, round, metal shiny, black, 4 switch positions, latching, with mechanical interlocking, in O position, with holder, 1 NO, 1 NO, 1 NO, 1 NO, screw terminal, Z=20-unit packaging

product brand name	SIRIUS ACT
product designation	Coordinate switches
design of the product	Complete unit
product type designation	3SU1
product line	Metal, shiny, 22 mm
manufacturer's article number	
<ul> <li>of supplied contact module at position 1</li> </ul>	<u>3SU1400-1AA10-1BA0</u>
<ul> <li>of supplied contact module at position 2</li> </ul>	<u>3SU1400-1AA10-1BA0</u>
<ul> <li>of supplied contact module at position 3</li> </ul>	<u>3SU1400-1AA10-1BA0</u>
<ul> <li>of supplied contact module at position 4</li> </ul>	<u>3SU1400-1AA10-1BA0</u>
<ul> <li>of the supplied holder</li> </ul>	<u>3SU1550-0BA10-0AA0</u>
<ul> <li>of the supplied actuator</li> </ul>	<u>3SU1050-7BE88-0AA0</u>
Enclosure	
shape of the enclosure front	round
Actuator	
design of the actuating element	with mechanical interlocking
principle of operation of the actuating element	latching
direction of actuation	horizontal / vertical
product extension optional light source	No
color of the actuating element	black
material of the actuating element	plastic
shape of the actuating element	Extended handle
outer diameter of the actuating element	30.5 mm
number of contact modules	4
type of unlocking device	push-to-unlatch mechanism
number of switching positions	4
Maximum deflection angle [°]	30°
Front ring	
product component front ring	Yes
design of the front ring	high
material of the front ring	Metal, high gloss
color of the front ring	silver
Holder	
material of the holder	Plastic
General technical data	
product function positive opening	No
insulation voltage rated value	500 V
degree of pollution	3
type of voltage of the operating voltage	AC/DC
surge voltage resistance rated value	6 kV

protection class IP	IP65, IP67
of the terminal	IP20
shock resistance	
according to IEC 60068-2-27	sinusoidal half-wave 15g / 11 ms
vibration resistance	
according to IEC 60068-2-6	10 500 Hz: 5g
operating frequency maximum	2 400 1/h
mechanical service life (operating cycles)	
<ul> <li>as operating period per direction of actuation typical</li> </ul>	100 000
electrical endurance (operating cycles) typical	10 000 000
electrical endurance (operating cycles) with contactors 3RT1015 to 3RT1026 typical	10 000 000
thermal current	10 A
reference code according to IEC 81346-2	S
continuous current of the C characteristic MCB	10 A; for a short-circuit current smaller than 400 A
continuous current of the guick DIAZED fuse link	10 A
continuous current of the DIAZED fuse link gG	10 A
Substance Prohibitance (Date)	10/01/2014
operating voltage	
• at AC	
— at 50 Hz rated value	5 500 V
— at 60 Hz rated value	5 500 V
at DC rated value	5 500 V
Power Electronics	
contact reliability	One maloperation per 100 million (17 V, 5 mA), one maloperation per 10 million
-	(5 V, 1 mÅ)
Auxiliary circuit	
design of the contact of auxiliary contacts	Silver alloy
number of NC contacts for auxiliary contacts	0
number of NO contacts for auxiliary contacts	4
Connections/ Terminals	
type of electrical connection of modules and accessories	Screw-type terminal
type of connectable conductor cross-sections	
<ul> <li>solid with core end processing</li> </ul>	2x (0.5 0.75 mm²)
<ul> <li>solid without core end processing</li> </ul>	2x (1.0 1.5 mm <sup>2</sup> )
finely stranded with core end processing	2x (0.5 1.5 mm <sup>2</sup> )
finely stranded without core end processing	2x (1,0 1,5 mm <sup>2</sup> )
• for AWG cables	2x (18 14)
tightening torque of the screws in the bracket	11.2 N·m
tightening torque for auxiliary contacts with screw-type terminals	0.8 1 N·m
Safety related data	100.000
B10 value with high demand rate according to SN 31920	100 000
proportion of dangerous failures	20 %
with low demand rate according to SN 31920     with high demand rate according to SN 31920	20 %
with high demand rate according to SN 31920     failure rate [EIT] with low demand rate according to SN 31920	20 % 100 EIT
failure rate [FIT] with low demand rate according to SN 31920 Ambient conditions	100 FIT
<ul> <li>ambient temperature</li> <li>during operation</li> </ul>	-25 +70 °C
during operation     outring storage	-25 +70 C
environmental category during operation according to IEC	3M6, 3S2, 3B2, 3C3, 3K6 (with relative air humidity of 10 95%, no
60721	condensation in operation permitted for all devices behind front panel)
Installation/ mounting/ dimensions	
fastening method	front plate mounting
<ul> <li>of modules and accessories</li> </ul>	Front plate mounting
height	40 mm
width	40 mm
shape of the installation opening	round
	round
mounting diameter	22.3 mm
mounting diameter positive tolerance of installation diameter	
	22.3 mm

installation width	30.5 mm
installation depth	53.7 mm
Certificates/ approvals	

**Further information** 

Siemens has decided to exit the Russian market (see here).

https://press.siemens.com/global/en/pressrelease/siemens-wind-down-russian-business

Siemens is working on the renewal of the current EAC certificates.

Please contact your local Siemens office on the status of validity of the EAC certification if you intend to import or offer to supply these products to an EAC relevant market (other than the sanctioned EAEU member states Russia or Belarus).

Information on the packaging

https://support.industry.siemens.com/cs/ww/en/view/109813875

Information- and Downloadcenter (Catalogs, Brochures,...)

https://www.siemens.com/ic10

Industry Mall (Online ordering system)

https://mall.industry.siemens.com/mall/en/en/Catalog/product?mlfb=3SU1150-7BE88-1QA0-Z X90

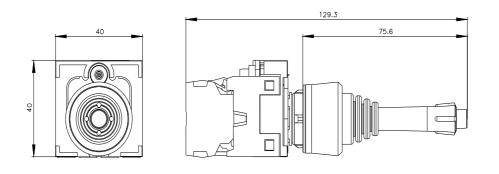
Cax online generator

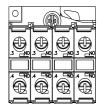
http://support.automation.siemens.com/WW/CAXorder/default.aspx?lang=en&mlfb=3SU1150-7BE88-1QA0-Z X90

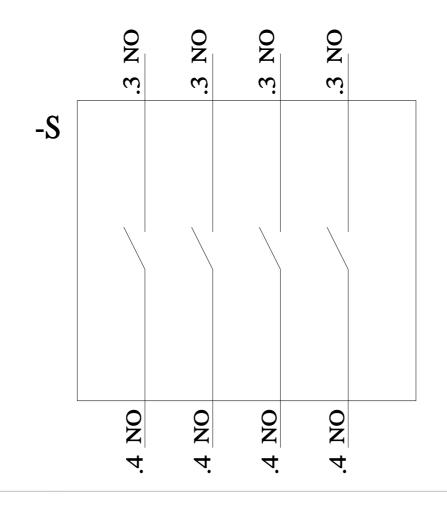
Service&Support (Manuals, Certificates, Characteristics, FAQs,...)

https://support.industry.siemens.com/cs/ww/en/ps/3SU1150-7BE88 7 200

Image database (product images, 2D dimension drawings, 3D models, device circuit diagrams, EPLAN macros, ...) http://www.automation.siemens.com/bilddb/cax\_de.aspx?mlfb=3SU1150-7BE88-1QA0-Z X90&lang=en







last modified:

1/26/2022 🖸