## SIEMENS

## Data sheet


## 3RA2110-0JD15-1AP0



Load feeder fuseless, Direct-on-line starting 400 V AC, Size S00 0.70...1.00 A 230 V AC screw terminal for 60 mm busbar systems (also fulfills type of coordination 1) Type of coordination 2, Iq = 150 kA 1 NO (contactor)

product brand name	SIRIUS		
product designation	Direct (on-line) starter		
design of the product	for 60 mm busbars		
product type designation	3RA21		
manufacturer's article number			
<ul> <li>of the supplied contactor</li> </ul>	3RT2015-1AP01		
<ul> <li>of the supplied circuit-breakers</li> </ul>	3RV2011-0JA10		
<ul> <li>of the supplied busbar adapter</li> </ul>	8US1251-5DS10		
<ul> <li>of the supplied link module</li> </ul>	3RA1921-1DA00		
General technical data			
size of the circuit-breaker	S00		
size of load feeder	S00		
insulation voltage with degree of pollution 3 at AC rated value	690 V		
surge voltage resistance rated value	6 kV		
shock resistance acc. to IEC 60068-2-27	6g / 11 ms		
mechanical service life (switching cycles) of contactor typical	30 000 000		
type of assignment	2		
type of protection according to ATEX directive 2014/34/EU	Ex II (2) GD		
certificate of suitability according to ATEX directive 2014/34/EU	DMT 02 ATEX F 001		
Substance Prohibitance (Date)	01.10.2009 00:00:00		
Ambient conditions			
<ul> <li>ambient temperature during operation</li> </ul>	-20 +60 °C		
<ul> <li>ambient temperature during storage</li> </ul>	-50 +80 °C		
<ul> <li>ambient temperature during transport</li> </ul>	-50 +80 °C		
temperature compensation	-20 +60 °C		
relative humidity during operation	10 95 %		
Main circuit			
number of poles for main current circuit	3		
design of the switching contact	electromechanical		
adjustable current response value current of the current-dependent overload release	0.7 1 A		
<ul> <li>operating voltage rated value</li> </ul>	690 V		
<ul> <li>operating voltage at AC-3 rated value maximum</li> </ul>	690 V		
operating frequency rated value	50 60 Hz		

operational current at AC-3 at 400 V rated value	0.85	A			
operating power at AC-3					
• at 400 V rated value	250 \	250 W			
Control circuit/ Control					
type of voltage of the control supply voltage	AC	AC			
control supply voltage at AC					
• at 50 Hz rated value	230 \	230 V			
• at 60 Hz rated value	230 V				
apparent holding power of magnet coil at AC	4.2 V	4.2 V·A			
Auxiliary circuit	Auxiliary circuit				
product extension auxiliary switch	Yes				
Protective and monitoring functions					
trip class	CLAS	CLASS 10			
design of the overload release	thern	nal (bimetallic)			
UL/CSA ratings					
full-load current (FLA) for 3-phase AC motor					
at 480 V rated value	1 A				
yielded mechanical performance [hp]					
• for 3-phase AC motor					
— at 575/600 V rated value	0.5 h	р			
Short-circuit protection					
product function short circuit protection	Yes				
design of the short-circuit trip	magr	magnetic			
conditional short-circuit current (Iq)					
<ul> <li>at 400 V acc. to IEC 60947-4-1 rated value</li> </ul>	150 (	A 000			
Installation/ mounting/ dimensions					
mounting position	vertio	al			
fastening method	for sr	for snapping onto 60 mm busbar systems			
height	200 mm				
width	45 mm				
depth	155 mm				
required spacing					
<ul> <li>for grounded parts</li> </ul>					
— forwards		20 mm			
— backwards	0 mm				
— upwards		50 mm			
— at the side		20 mm			
— downwards	10 m	10 mm			
• for live parts					
— forwards		20 mm			
— backwards		0 mm			
— upwards		50 mm			
— downwards		10 mm			
— at the side	20 m	20 mm			
Connections/ Terminals	_				
type of electrical connection					
for main current circuit	screv	screw-type terminals			
Safety related data					
B10 value with high demand rate acc. to SN 31920	1 000	1 000 000			
proportion of dangerous failures	70.01				
with high demand rate acc. to SN 31920	-	73 %			
touch protection on the front acc. to IEC 60529	tinge	finger-safe, for vertical contact from the front			
Certificates/ approvals					
General Product Approval		For use in hazardous locations	Declaration of Conformity		



## **Further information**

Information- and Downloadcenter (Catalogs, Brochures,...)

https://www.siemens.com/ic10

Industry Mall (Online ordering system)

https://mall.industry.siemens.com/mall/en/en/Catalog/product?mlfb=3RA2110-0JD15-1AP0

Cax online generator

http://support.automation.siemens.com/WW/CAXorder/default.aspx?lang=en&mlfb=3RA2110-0JD15-1AP0

Service&Support (Manuals, Certificates, Characteristics, FAQs,...)

https://support.industry.siemens.com/cs/ww/en/ps/3RA2110-0JD15-1AP0

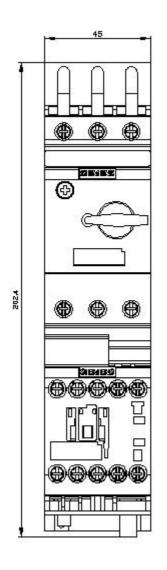
Image database (product images, 2D dimension drawings, 3D models, device circuit diagrams, EPLAN macros, ...) <u>http://www.automation.siemens.com/bilddb/cax\_de.aspx?mlfb=3RA2110-0JD15-1AP0&lang=en</u>

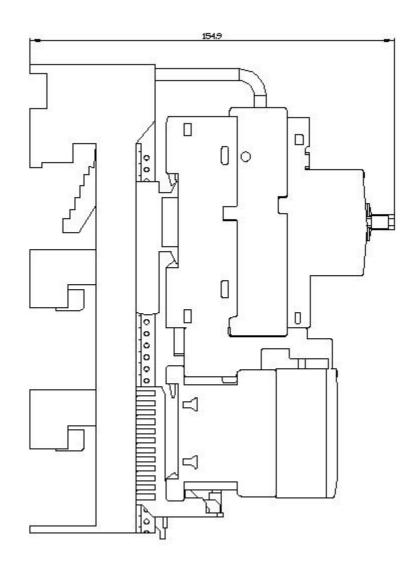
Characteristic: Tripping characteristics, I<sup>2</sup>t, Let-through current

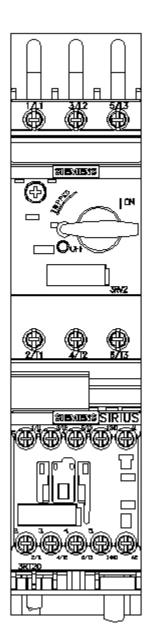
https://support.industry.siemens.com/cs/ww/en/ps/3RA2110-0JD15-1AP0/char

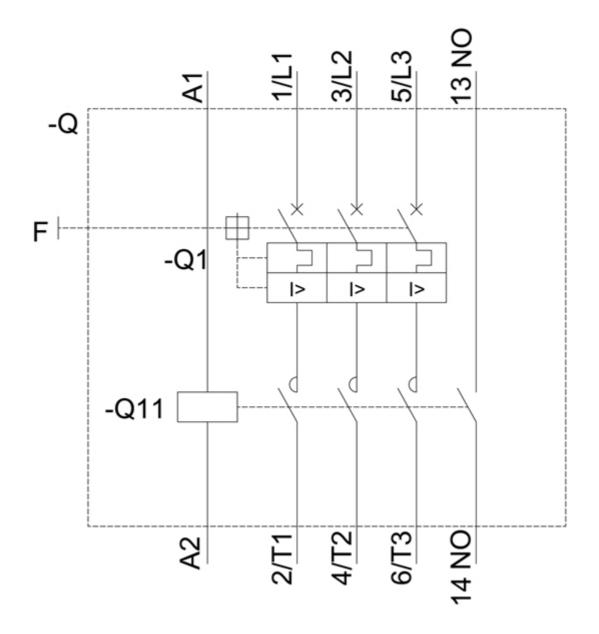
Further characteristics (e.g. electrical endurance, switching frequency)

http://www.automation.siemens.com/bilddb/index.aspx?view=Search&mlfb=3RA2110-0JD15-1AP0&objecttype=14&gridview=view1









last modified:

12/15/2020 🖸