## **SIEMENS**

Data sheet 3RT1926-2FJ21



solid-state time-delayed front-side auxiliary switch Time range 0.5...10 s, 24 V AC/DC, 1 NO contact, 1 NC contact OFF delay, without control signal for 3RT1

product brand name	SIRIUS
product designation	auxiliary switch
design of the product	With OFF-delay
product type designation	3RT19
General technical data	
size of contactor can be combined company-specific	S0 S12
product component semi-conductor output	No
product extension required remote control	No
product extension optional remote control	No
insulation voltage for overvoltage category III according to IEC 60664 with degree of pollution 3 rated value	300 V
degree of pollution	3
surge voltage resistance rated value	4 000 V
shock resistance acc. to IEC 60068-2-27	11g / 15 ms
vibration resistance acc. to IEC 60068-2-6	10 55 Hz: 0.35 mm
mechanical service life (switching cycles) typical	10 000 000
electrical endurance (switching cycles) at AC-15 at 230 V typical	100 000
adjustable time	0.5 10 s
relative setting accuracy relating to full-scale value	15 %
minimum ON period	200 ms
recovery time	150 ms
reference code acc. to IEC 81346-2	K
relative repeat accuracy	1 %
Product Function	
product function star-delta circuit	No
Control circuit/ Control	
type of voltage of the control supply voltage	AC/DC
control supply voltage 1 at AC	
<ul> <li>at 50 Hz rated value</li> </ul>	24 V
at 60 Hz rated value	24 V
control supply voltage frequency 1	50 60 Hz
<ul> <li>control supply voltage 1 at DC rated value</li> </ul>	24 V
operating range factor control supply voltage rated value at DC	
• initial value	0.85
• full-scale value	1.1
operating range factor control supply voltage rated	

	_
value at AC at 50 Hz	0.05
• initial value	0.85 1.1
full-scale value     operating range factor control supply voltage rated	
value at AC at 60 Hz	
• initial value	0.85
full-scale value	1.1
Switching Function	
switching function	
ON-delay	No
ON-delay/instantaneous contact	No
passing make contact	No
passing make contact/instantaneous contact	No
OFF delay	Yes
switching function	
<ul> <li>flashing symmetrically with interval start/instantaneous</li> </ul>	No
<ul> <li>flashing symmetrically with interval start</li> </ul>	No
<ul> <li>flashing symmetrically with pulse start/instantaneous</li> </ul>	No
<ul> <li>flashing symmetrically with pulse start</li> </ul>	No
flashing asymmetrically with interval start	No
flashing asymmetrically with pulse start	No
switching function	
<ul> <li>constant clock cycle with pulse start</li> </ul>	No
<ul> <li>constant clock cycle with interval start</li> </ul>	No
switching function	
<ul> <li>variably clocked with pulse start</li> </ul>	No
<ul> <li>variably clocked with interval start</li> </ul>	No
switching function	
<ul> <li>star-delta circuit with delay time</li> </ul>	No
star-delta circuit	No
switching function with control signal	
<ul> <li>additive ON-delay</li> </ul>	No
<ul> <li>passing break contact</li> </ul>	No
<ul> <li>passing break contact/instantaneous</li> </ul>	No
OFF delay	No
<ul> <li>OFF delay/instantaneous</li> </ul>	No
<ul> <li>pulse delayed</li> </ul>	No
<ul> <li>pulse delayed/instantaneous</li> </ul>	No
<ul><li>pulse-shaping</li></ul>	No
pulse-shaping/instantaneous	No
additive ON-delay/instantaneous	No 
ON-delay/OFF-delay	No 
ON-delay/OFF-delay/instantaneous	No
passing make contact	No
passing make contact/instantaneous contact	No
<ul> <li>switching function of interval relay with control signal</li> <li>retrotriggerable with deactivated control signal/instantaneous contact</li> </ul>	No
retrotriggerable with switched-on control signal	No
<ul> <li>retrotriggerable with switched-on control signal/instantaneous contact</li> </ul>	No
retriggerable with deactivated control signal	No
design of the control terminal non-floating	No
Short-circuit protection	
design of the fuse link for short-circuit protection of the auxiliary switch required	fuse gL/gG: 4 A
Auxiliary circuit	

number of NC contacts		
<ul> <li>delayed switching</li> </ul>	1	
instantaneous contact	0	
number of NO contacts		
<ul><li>delayed switching</li></ul>	1	
instantaneous contact	0	
number of CO contacts		
<ul> <li>delayed switching</li> </ul>	0	
instantaneous contact	0	
operational current of auxiliary contacts at AC-15		
maximum	3 A	
operational current of auxiliary contacts as NC contact at AC-15		
● at 24 V	3 A	
• at 250 V	3 A	
operational current of auxiliary contacts as NO contact at AC-15		
• at 24 V	3 A	
● at 250 V	3 A	
operational current of auxiliary contacts at DC-13		
● at 24 V	1 A	
• at 125 V	0.2 A	
● at 250 V	0.1 A	
Inputs/ Outputs		
product function		
<ul> <li>at the relay outputs switchover delayed/without delay</li> </ul>	No	
<ul> <li>non-volatile</li> </ul>	No	
Electromagnetic compatibility		
EMC immunity acc. to IEC 61812-1	EN 61000-6-2	
conducted interference		
<ul><li>due to burst acc. to IEC 61000-4-4</li></ul>	2 kV network connection / 1 kV control connection	
• due to conductor-earth surge acc. to IEC 61000-4-5	2 kV	
<ul> <li>due to conductor-conductor surge acc. to IEC 61000-4-5</li> </ul>	1 kV	
field-based interference acc. to IEC 61000-4-3	10 V/m	
electrostatic discharge acc. to IEC 61000-4-2	4 kV contact discharge / 8 kV air discharge	
Safety related data		
touch protection against electrical shock	finger-safe	
protection class IP on the front acc. to IEC 60529	IP20	
type of insulation	Basic insulation	
category acc. to EN 954-1	none	
Connections/ Terminals		
product function removable terminal for auxiliary and control circuit	No	
type of electrical connection for auxiliary and control circuit	screw-type terminals	
type of connectable conductor cross-sections		
• solid	1x (0.5 4.0 mm²), 2x (0.5 2.5 mm²)	
<ul> <li>finely stranded with core end processing</li> </ul>	1x (0.5 2.5 mm²), 2x (0.5 1.5 mm²)	
at AWG cables solid	2x (20 14)	
<ul> <li>at AWG cables stranded</li> </ul>	2x (20 14)	
connectable conductor cross-section solid	0.5 4 m <sup>2</sup>	
connectable conductor cross-section finely stranded with core end processing	0.5 2.5 m <sup>2</sup>	
<ul> <li>AWG number as coded connectable conductor cross section solid</li> </ul>	18 14	
<ul> <li>AWG number as coded connectable conductor cross section stranded</li> </ul>	18 14	
Installation/ mounting/ dimensions		

mounting position	any		
fastening method	clip-on		
height	46 mm		
width	33 mm		
depth	73 mm		
required spacing			
<ul><li>with side-by-side mounting</li></ul>			
— forwards	0 m		
— backwards	0 m		
— upwards	0 m		
— downwards	0 m		
— at the side	0 m		
for grounded parts			
— forwards	0 m		
— backwards	0 m		
— upwards	0 m		
— at the side	0 m		
— downwards	0 m		
for live parts			
— forwards	0 m		
— backwards	0 m		
— upwards	0 m		
— downwards	0 m		
— at the side	0 m		
Ambient conditions			
installation altitude at height above sea level maximum	2 000 m		
<ul> <li>ambient temperature during operation</li> </ul>	-25 +60 °C		
<ul> <li>ambient temperature during storage</li> </ul>	-40 +85 °C		
<ul> <li>ambient temperature during transport</li> </ul>	-40 +85 °C		
relative humidity during operation	15 95 %		
Certificates/ approvals			
General Product Approval		EMC	Declaration of



**General Product Approval** 











Conformity

**Declaration of Conformity Test Certificates** Marine / Shipping

**Miscellaneous** 

**Miscellaneous** 

Special Test Certificate

Type Test Certificates/Test Report





Marine / Shipping other Railway







Confirmation

**Miscellaneous** 

Special Test Certificate

Further information

Information- and Downloadcenter (Catalogs, Brochures,...) https://www.siemens.com/ic10

Industry Mall (Online ordering system)

https://mall.industry.siemens.com/mall/en/en/Catalog/product?mlfb=3RT1926-2FJ21

Cax online generator

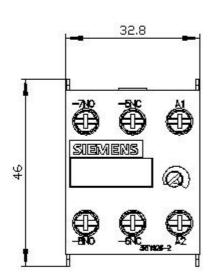
http://support.automation.siemens.com/WW/CAXorder/default.aspx?lang=en&mlfb=3RT1926-2FJ21

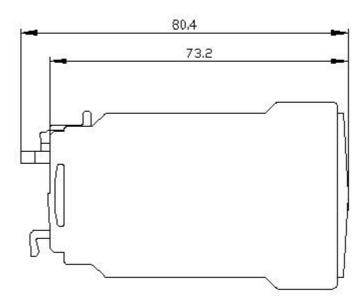
Service&Support (Manuals, Certificates, Characteristics, FAQs,...) https://support.industry.siemens.com/cs/ww/en/ps/3RT1926-2FJ21

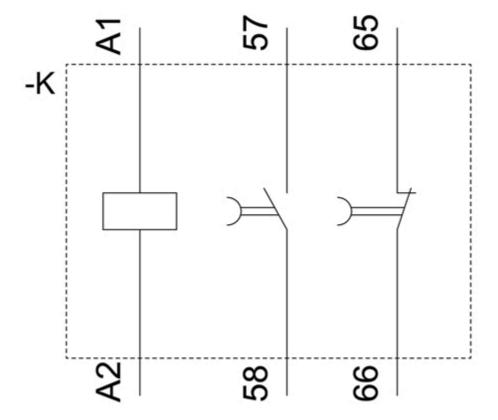
Image database (product images, 2D dimension drawings, 3D models, device circuit diagrams, EPLAN macros, ...) <a href="http://www.automation.siemens.com/bilddb/cax\_de.aspx?mlfb=3RT1926-2FJ21&lang=en">http://www.automation.siemens.com/bilddb/cax\_de.aspx?mlfb=3RT1926-2FJ21&lang=en</a>

**Characteristic: Derating** 

https://support.industry.siemens.com/cs/ww/en/ps/3RT1926-2FJ21/manual







last modified: 12/19/2020 🖸