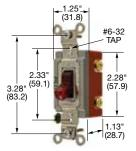
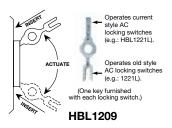



HBL1221ILC

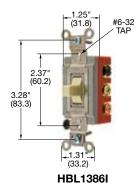


HBL1221PL





HBL1381



Dimensions in Inches (mm)

# HBL® Extra Heavy Duty Industrial Series, Illuminated Toggle Switches, Light ON with Load OFF

Description	Toggle Color	Rating	Single Pole	Double Pole	Three Way
Nylon toggle,	lvory	15A 120/277V AC	HBL1201IL	-	HBL1203IL
back and side wired.	lvory Clear Red	20A 120/277V AC	HBL1221IL HBL1221ILC HBL1221ILR	=	HBL1223IL HBL1223ILC –

### HBL® Extra Heavy Duty Industrial Series, Pilot Light Switches, Light ON with Load ON

Description	Toggle Color	Rating	Single Pole	Double Pole	Three Way
Nylon toggle, back and side wired.	Red	15A 120/277V AC	HBL1201PL	_	HBL1203PL
	Red Clear Green	20A 120/277V AC	HBL1221PL HBL1221PLC HBL1221PLG	HBL1222PL - -	HBL1223PL HBL1223PLC –
	Red	30A 120/277V AC	HBL3031PL	HBL3032PL	_

### HBL® Extra Heavy Duty Industrial Series, Momentary Contact, Specification Grade, Three Position, Two Circuit, Center OFF

Description	Toggle Color	15A, 120/277V AC	20A, 120/277V AC
Nylon toggle, back and side wired.	Brown Gray Ivory Light Almond Red White	HBL1556 HBL1556GY HBL1556I HBL1556LA HBL1556R HBL1556W	HBL1557 HBL1557GY HBL1557I HBL1557LA — HBL1557W
Key guide, Black back and Gray side wired. Ivory White		HBL1556L HBL1556LG HBL1556LI HBL1556LW	HBL1557L HBL1557LG HBL1557LI HBL1557LW
Key for Locking s	witch.	HBL1209	

## HBL® Extra Heavy Duty Industrial Series, Maintained Contact, Specification Grade, Three Position, Two Circuit, Center OFF, Single Pole, Double Throw

	,	, , -	J /	
Description	Toggle Color	15A 120/277V AC	20A 120/277V AC	30A 120/277V AC
Nylon toggle, back	Brown	HBL1381	HBL1385	_
and side wired.	lvory	HBL1381I	HBL1385I	_
	White	_	HBL1385W	_

#### Three Position, Two Circuit, Center OFF, Double Pole, Double Throw

Description	Toggle Color	15A 120/277V AC	20A 120/277V AC	30A 120/277V AC
Nylon toggle, back and side wired.	Brown Ivory	HBL1382 HBL1382I	HBL1386 HBL1386I	HBL1388 HBL1388I
Locking.		_	HBL1386L	-
Key for Locking swite	ch.	_	HBL1209	-

Note: Keys are supplied with each locking switch. For extra keys order HBL1209. See page D-15 for accessories and page D-16 for wallplates. See page D-22 for technical information.

HP Conversion Chart					
	120V	208V	240V	277V AC	
15A	.5HP	1.5HP	2HP	2HP	
20A	1HP	2HP	2HP	2HP	
30A	2HP	2HP	2HP	2HP	