Switch Boxes and Accessories

Easy Depth Adjustment After Wall Covering Installation.

Adjust-A-Box®

The Adjust-A-Box System adapts to a variety of wall coverings. Its unique design enables the installer to adjust the box to various depths with the turn of a screw.

Features:

- Unique design allows for adjustment of depth after the wall covering has been installed
- · Adjusts to any wall covering
- · Mounts square and secure every time
- · Removes easily to enable inner-wall access
- · Accommodates high- and low-voltage applications
- Pre-installed ground screw
- Accommodates non-metallic cable, flexible metal cable and EMT

Installation:

Screw bracket to stud




Single-Gang



Two-Gang



MB120ADJ



Adjust box in or out to any wall thickness





Single-Gang

Two-Gang

(h)

	VOLUME				STD.	STD. WT.
CAT. NO.	(CU. IN.)	DESCRIPTION	KNOCKOUTS	SIZE (IN.)	CTN.	(LBS.)
MB120ADJ	20	One-Gang Adjustable Wall Box	1⁄2" (5)	2.20W x 3.28H x 3.52D	18	19.25
MB238ADJ	38	Two-Gang Adjustable Wall Box	1⁄2" (8)	4.01W x 3.28H x 3.52D	12	17.60

3³/₄" x 2" Switch Boxes

CAT. NO.	DEPTH (IN.)	CU. IN. Capacity	CLAMPS	EARS	BRKTS.	KNOCKOUTS	STD. CTN.
Non-Gan	gable						
SSV	1	6.5	—	—	Flat	2 pry-outs one end	25
SSQV	1	6.5	Yes	—	Flat	2 pry-outs one end with non-metallic cable clamps	25
Not UL List	ed.						





United States Tel: 901.252.8000 800.816.7809 Fax: 901.252.1354

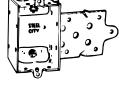




3" x 2" Switch Boxes



SWB-25 Ears flush for old work



811-SW-25 S bracket recessed 5%"



LXMWOW-25 Ears flush for old work



LCOW-25 Ears flush old work



Adapts to any wall

thickness up to 3/4"

LCLE-25

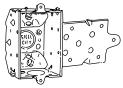


CV bracket

recessed 3/4"



LCNOW-25 Ears flush for old work



802-S S bracket recessed 5/8"



A12-25





A16-25 With nails



LXWV-25 CV bracket



LXWOW-25 Ears flush for old work





LXWOWP



LXWLE-25



LXWOWC-25 Adapts to any wall thickness up to 3/4"



LXWSV SV bracket recessed 7/16"

recessed 7/8"

With Non-Metallic Sheathed Cable Clamps

								KN	OCKOUTS (IN	l.)		
CAT. NO.	DEPTH (IN.)	GANGABLE	CU. IN. Capacity	CLAMPS	EARS	BRKTS.	ea. End Conduit	ea. End Cable	CABLE	BOTTOM CABLE	BOTTOM Conduit	STD. CTN.
SWB-25	1½		7.5	C-5	Yes	_	_	2	_	2	_	25
811 SW-25	1½		7.5	C-5	—	S	_	2	—	2	_	50
LXMW0W-25	2	Yes	10.5	C-5	Yes	_	—	2	_	—	1-½	25
LCOW-25*	2¼	Yes	10.5	C-1	Yes	_	1–½	_	2	_	1-½	25
LCOWC*	21/4	Yes	10.5	C-1	Yes	_	1-½	_	2	_	1-½	25
LCLE-25*	21⁄4	Yes	10.5	C-1	_	_	1-½	_	2	_	1-½	25
LCV-25*	21/4	Yes	10.5	C-1	_	CV	1-½	_	2	—	1-½	25
LCNOW-25*	21/4	Yes	10.5	C-1	Yes	_	1-½	_	2	_	1-½	25
802 S*	21/4	Yes	10.5	C-1	_	S	1-½	_	2	—	1-½	25
A12-25	21⁄4		10.5	C-1	_	_	1-½	_	2	_	1-½	25
A12E-25	21/4	_	10.5	C-1	Yes	_	1-½	_	2	—	1-½	25
A16-25	21/4		10.5	C-1	_	_	1-½	_	2	_	1-½	25
LXWOW-25	2½	Yes	12.5	C-5	Yes	_	1-½	_	2	—	1-½	25
LXWOWP	2½	Yes	12.5	C-5	Yes	_	1-½	_	2	_	1-½	25
LXWLE-25	2½	Yes	12.5	C-5	_	_	1-1½	1-½	2	_	1-½	25
LXWOWC-25	2½	Yes	12.5	C-5	Yes	_	1-½	_	2	_	1-½	25
LXWSV	2½	Yes	12.5	C-5	_	SV	1-½	1-½	2	_	1-½	25
LXWV-25 * Reveled corners	2½	Yes	12.5	C-5	—	CV	1–½	1–1½	2	—	1-½	25

* Beveled corners.

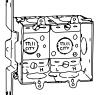


United States Tel: 901.252.8000 800.816.7809 Fax: 901.252.1354



Switch Boxes and Accessories

3" x 2" Switch Boxes (continued)



LXWV 2G 2-gang with CV bracket recessed 7/8"



A-258 Without nails



Ears flush for old work



806 SW S bracket recessed 5%"

CWN-25

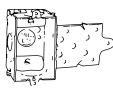
Ears flush

CXWOWF

United States

Tel: 901.252.8000

800.816.7809 Fax: 901.252.1354



806 SW 1/4 S bracket recessed 1/4"



A254-25



ff: A257-25 With nails slanted

30

for easy drive-in



CXWLE

CWNLE



CV bracket recessed 7/8"



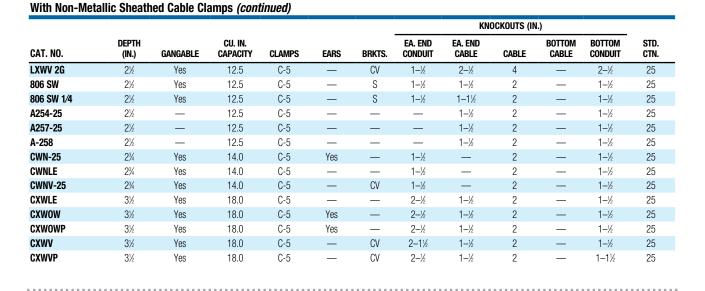


CXWVP

www.tnb.com

CWNV-25

CV bracket recessed 7/8"



Technical Services

Tel: 888.862.3289

Thomas®Betts



3" x 2" Switch Boxes (continued)



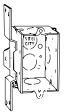
CDOW Ears flush



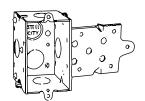
CDOWTG-25 Ears flush



CDLE-25



CDV-25 CV bracket recessed 7/8"



804 S S bracket recessed 5%"

Boxes & Covers — Steel City[®] Metallic Boxes



CW 1/2 Ears flush



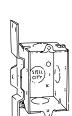
CW3/4-25 Ears flush



CWLE1/2-25



CWLE 3/4



CWV 1/2 CV bracket recessed 7/8"

STD.

CTN.

50

25

25

25

25

50

25

25

25

25

25

25

25

25



CY 1/2 Ears flush

With Conduit KOs

CDOW

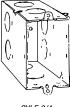
804 S

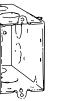


Ears flush



CYLE 1/2





CYLE 3/4

KNOCKOUTS (IN.) DEPTH CU. IN. EA. END EA. END BOTTOM CAT. NO. (IN.) GANGABLE CAPACITY EARS BRKTS. CONDUIT CABLE CONDUIT 2½ 12.5 1½ 21/2 Yes Yes 1½ ____ CDOWTG-25 2½ Yes 12.5 Yes 1½ 1½ 21/2 ____ CDLE-25 2½ Yes 12.5 1½ 1½ 2½ CDV-25 2½ Yes 12.5 CV 1½ 1½ 21/2 _ 2½ Yes 12.5 S 1½ 1½ 21/2 CW 1/2 2¾ 14.0 1-½ 1-½ 1-1/2 Yes Yes _ CW3/4-25 2¾ ____ 1-3/4 1-3/4 1-3/4 Yes 14.0 Yes CWLE1/2-25 2¾ Yes 14.0 ____ 1-½ 1-½ 1-½ _ **CWLE 3/4** 2¾ 1-3/4 1-3/4 1-3/4 Yes 14.0 **CWV 1/2** 2¾ Yes 14.0 CV 1-½ 1-½ 1-½ CY 1/2 3½ Yes 18.0 Yes 2-1/2 2-1/2 1-½ ____ CY 3/4 3½ Yes 18.0 Yes 2-3/4 2-3/4 1-½ ____ **CYLE 1/2** 3½ 18.0 2-1/2 Yes 2-1/2 1-½ _ _ **CYLE 3/4** 3½ Yes 18.0 2-3/4 2-3/4 1-½



United States Tel: 901.252.8000 800.816.7809 Fax: 901.252.1354

Technical Services Tel: 888.862.3289



A-21

Switch Boxes and Accessories

3" x 2" Switch Boxes (continued)



LXMOW-25 Ears flush for old work



LXOW-25 Ears flush for old work

 \cap



LXOWC-25 Adapts to 3/4" wall thickness



A-256 With nails slanted for easy drive-in



LXLE

CWX-25

Ears flush



LXV-25 CV bracket recessed 7/8"



CWXV-25 CV bracket recessed 1/2"



LXVP

Ears flush



806 S

S bracket recessed 5/8"

CXI F-SSX For metal stud







CXV CV bracket recessed 7/8"

With Armored Cable/Metal Clad Clamps

								KNOCKO	uts (in.)		
CAT. NO.	DEPTH (IN.)	GANGABLE	CU. IN. Capacity	CLAMPS	EARS	BRKTS.	EA. END Conduit	EA. END Cable	CABLE	BOTTOM Conduit	STD. CTN.
LXMOW-25	2	Yes	10.5	C-3	Yes	_	_	2	_	1-1/2	25
LXOW-25	21/2	Yes	12.5	C-3	Yes	—	1-1/2	—	2	1-1/2	25
LXOWC-25	21/2	Yes	12.5	C-3	Yes	_	1-1/2	_	2	1-1/2	25
LXLE	21/2	Yes	12.5	C-3	—	—	1-1/2	1-1/2	2	1-1/2	25
LXV-25	21/2	Yes	12.5	C-3	—	CV	1-1/2	1-1/2	2	1-1/2	25
LXVP	21/2	Yes	12.5	C-3	—	CV	1-1/2	1-1/2	2	1-1/2	25
806 S	21/2	Yes	12.5	C-3	—	S	1-1/2	1-1/2	2	1-1/2	25
A-256	21/2	_	12.5	C-3	_	_	_	1-1/2	2	1-1/2	25
CWX-25	23/4	Yes	14.0	C-3	Yes	_	1-1/2	_	2	1-1/2	25
CWXV-25	23/4	Yes	14.0	C-3	_	CV	1-1/2	_	2	1-1/2	25
CX	31/2	Yes	18.0	C-3	Yes	_	2-1/2	1-1/2	2	1-1/2	25
CXLE-SSX	31/2	Yes	18.0	C-3	No	SSX	2-1/2	1-1/2	2	1-1/2	25
CXP	31/2	Yes	18.0	C-3	Yes	_	2-1/2	1-1/2	2	1-1/2	25
CXV	31⁄2	Yes	18.0	C-3	—	CV	2-1/2	1-1/2	2	1-1/2	25



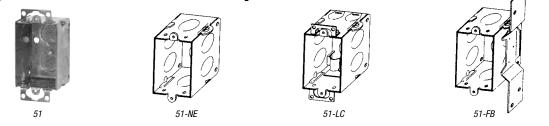
A-22

Technical Services Tel: 888.862.3289

www.tnb.com



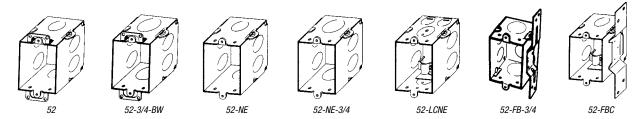
Gangable Switch Boxes — 2" Deep



CAT. NO.	CU. IN. Capacity	DESCRIPTION	STD. CTN.
51	10.0	2" deep x 3" long x 2" wide Two ½" KOs in each of two sides, one ½" KO in each end and two ½" KOs in bottom. Two nail holes in sides. Furnished with plaster ears*	50
51-NE	10.0	2" deep x 3" long x 2" wide Two ½" KOs in each of two sides, one ½" KO in each end and two ½" KOs in bottom. Two nail holes in sides*	50
51-LC	10.0	For Non-Metallic Cable, 2" deep x 3" long x 2" wide Two ½" KOs in each of two sides, two Loom KOs in each end and one ½" KO in bottom. Furnished with plaster ears. One Loom clamp for use on non-metallic sheathed cable with 10/32 deep-slotted screw assembled. Two nail holes in sides*	50
51-FB	10.0	2" deep x 3" long x 2" wide Two ½" KOs in one side, flat bracket on other side, one ½" KO in each end and two ½" KOs in bottom. Bracket offset %=" from face*	50

*Uses Steel City® 100 series covers.

Gangable Switch Boxes — 21/2" Deep



CAT. NO.	CU. IN. Capacity	DESCRIPTION	STD. Ctn.
52	12.5	2½" deep x 3" long x 2" wide	50
		Two ½" KOs in each of two sides, one ½" KO in each end and two ½" KOs in bottom. Furnished with plaster ears. Four nail holes in sides*	
52-3/4-BW	12.5	2½" deep x 3" long x 2" wide	50
		Two ½" KOs in each of two sides, one ¾" KO in each end and two ½" KOs in bottom. Furnished with plaster ears. Four nail holes in sides*	
52-NE	12.5	2½" deep x 3" long x 2" wide	50
		Two ½" KOs in each of two sides, one ½" KO in each end and two ½" KOs in bottom. Four nail holes in sides*	
52-NE-3/4	12.5	2½" deep x 3" long x 2" wide	50
		Two ½" KOs in each of two sides, one ¾" KO in each end and two ½" KOs in bottom. Four nail holes in sides*	
52-LCNE	12.5	For Non-Metallic Cable, 2½" deep x 3" long x 2" wide	50
		Two ½" KOs in each side, two Loom KOs and one ½" KO in each end. One ½" KO in bottom. One Loom clamp for use on non-metallic sheathed cable with 10/32 deep-slotted screw assembled. Four nail holes in sides*	
52-FB-3/4	12.5	2½" deep x 3" long x 2" wide	50
		Two ½" KOs in one side, flat bracket on other side, one KO in each end and two ¾" KOs in bottom. Flat bracket offset %" from face*	
52-FBC	12.5	For Non-Metallic Cable, 2½" deep x 3" long x 2" wide	50
		Two ½" KOs in one side, flat bracket on other side, two Loom KOs and one ½" KO in each end and one ½" KO in bottom. One Loom clamp for	
		use on non-metallic sheathed cable with 10/32 deep-slotted screw assembled. Flat bracket offset %" from face*	
*I Ises Steel Citv®	100 series cove	re	

*Uses Steel City® 100 series covers.

.



United States Tel: 901.252.8000 800.816.7809 Fax: 901.252.1354

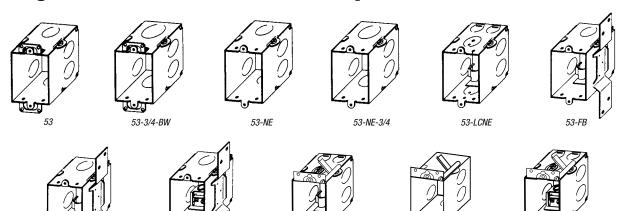


Steel City°

Switch Boxes and Accessories

Gangable Switch Boxes — 2³/₄" Deep

53-FB-MXN



53-0WEC

53-0WE

53-OWE-MXN

CU. IN. STD. CAT. NO. CAPACITY DESCRIPTION CTN. 53 14.0 2¾" deep x 3" long x 2" wide 50 Two ½" KOs in each side, one ½" KO in each end and two ½" KOs in bottom. Furnished with plaster ears. Four nail holes in sides* 53-3/4-BW 14.0 2¾" deep x 3" long x 2" wide 50 Two ½" KOs in each side, one ¾" KO in each end and two ½" KOs in bottom. Furnished with plaster ears. Four nail holes in sides* 53-NE 14.0 2¾" deep x 3" long x 2" wide 50 Two ½" KOs in each side, one ½" KO in each end and two ½" KOs in bottom. Four nail holes in sides* 53-NE-3/4 14.0 2¾" deep x 3" long x 2" wide 50 Two ½" KOs in each side, one ¾" KO in each end and two ½" KOs in bottom. Four nail holes in sides* 53-LCNE For Non-Metallic Cable, 2³/₄" deep x 3" long x 2" wide 50 14.0 Two $\frac{1}{2}$ " KOs in each side, two Loom KOs and one $\frac{1}{2}$ " KO in each end and one $\frac{1}{2}$ " KO in bottom. One Loom clamp for use on non-metallic sheathed cable with 10/32 deep-slotted screw assembled. Four nail holes in sides* 53-FB 14.02¾" deep x 3" long x 2" wide 50 Two ½" KOs in one side, flat bracket on other side, one ½" KO in each end and two ½" KOs in bottom. Flat bracket offset 1/2" from face* 53-FBC For Non-Metallic Cable, 2³/₄" deep x 3" long x 2" wide 14.0 50 Two ½" KOs in one side, flat bracket on other side, two Loom KOs and one ½" KO in each end and one ½" KO in bottom. Flat offset 1/6" from face. One Loom clamp for use on non-metallic sheathed cable with 10/32 deep-slotted screw assembled* 53-FB-MXN 14.0 For Metal Clad Cable, 2³/₄" deep x 3" long x 2" wide 50 Two ½" KOs in one side, flat bracket on other side, two Loom KOs and one ½" KO in each end, and one ½" KO in bottom. One MXN clamp for MC, AC/BX, and non-metallic sheathed cable (NM) included with 10/32 deep-slotted screw. Clamp is UL Listed for use with cable sizes 14/2 through 10/3 with ground* 53-0WEC 14.0 For Non-Metallic Cable, 2³/⁴ deep x 3⁴ long x 2⁴ wide 50 Two ½" KOs in each side, two Loom KOs and one ½" KO in each end and one ½" KO in bottom. Furnished with plaster ears. One Loom clamp for use on non-metallic sheathed cable with 10/32 deep-slotted screw assembled. With old-work swing brackets* 53-0WE 2¾" deep x 3" long x 2" wide 14.0 50 Two ½" KOs in each side, one ½" KO in each end and two ½" KOs in bottom. Furnished with plaster ears. With old-work swing brackets* 53-OWE-MXN 14.0 For Metal-Clad Cable, 2³/₄" deep x 3" long x 2" wide 50 Two ½" KOs in each side. Two Loom KOs and one ½" KO in each end and one ½" KO in bottom. One MXN clamp for MC, AC/BX and non-metallic sheathed cable (NM) included with 10/32 deep-slotted screw. Clamp is UL Listed for use with cable sizes 14/2 through 10/3 with ground. Furnished with plaster ears. With old-work swing brackets*

*Uses Steel City® 100 series covers.

53-FBC

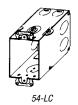
Thomas®Betts

United States Tel: 901.252.8000 800.816.7809 Fax: 901.252.1354





Gangable Switch Boxes — 3½" Deep

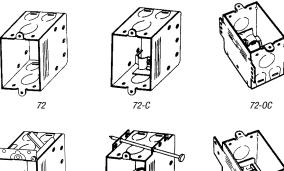




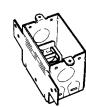


CAT. NO.	CU. IN. Capacity	DESCRIPTION	STD. CTN.
54-LC	18.0	For Non-Metallic Cable 3½" deep x 3" long x 2" wide Two ½" KOs in each side, two Loom KOs and one ½" KO in each end and one ½" KO in bottom. Two Loom clamps for use on non-metallic sheathed cable with 10/32 deep-slotted screws assembled. Furnished with plaster ears. Four nails holes in sides*	50
54-FBC	18.0	For Non-Metallic Cable 3½" deep x 3" long x 2" wide Two ½" KOs in one side, flat bracket and two ½" KOs in other side, two Loom KOs and one ½" KO in each end and one ½" KO in bottom. Two Loom clamps for use on non-metallic sheathed	50
		cable with 10/32 deep-slotted screws assembled. Flat bracket offset $\%$ " from face*	
54-FB-MXN	18.0	For Metal Cable, $3\frac{1}{2}$ " deep x 3" long x 2" wide Two $\frac{1}{2}$ " KOs in one side, flat bracket and two $\frac{1}{2}$ " KOs in other side, two Loom KOs and one $\frac{1}{2}$ " KO in each end and one $\frac{1}{2}$ " KO in bottom.	50
		Two MXN clamps for MC, AC/BX, and non-metallic sheathed cable (NM) included with 10/32 deep- slotted screws. Clamps are UL Listed for use with cable sizes 14/2 through 10/3 with ground. Flat bracket offset % ^e " from face*	
*Uses Steel Ci	ity® 100 seri		

Welded Non-Gangable Switch Boxes — $2\frac{1}{2}$ " Deep



72-ONS-MXN



72-FB-MXN

72-0WE

CU. IN. Capacity	DESCRIPTION	STD. Ctn.
12.5	2½" deep x 3" long x 2" wide Two Loom KOs and one ½" KO in each end and one ½" KO in bottom. Four nail holes included*	50
12.5	For Non-Metallic Cable 2½" deep x 3" long x 2" wide Two Loom KOs and one ½" KO in each end and one ½" KO in bottom. Four nail holes included. One Loom clamp for use on non-metallic sheathed cable with 10/32 deep-slotted screw assembled*	50
12.5	For Non-Metallic Cable 2½" deep x 3" long x 2" wide Two Loom KOs and one ½" KO in each end and one ½" KO in bottom. One Loom clamp for use on non-metallic sheathed cable with 10/32 deep-slotted screw assembled. Four nail holes included. Provisions for external nails included*	50
12.5	2% deep x 3" long x 2" wide Two Loom KOs and one $\%$ " KO in each end and one $\%$ " KO in bottom. With old-work swing brackets*	50
12.5	For Metal-Clad Cable 2½" deep x 3" long x 2" wide Two Loom KOs and one ½" KO in each end and one ½" KO in bottom. One MXN clamp for MC, AC/BX and nonmetallic sheathed cable (NM) included with 10/32 deep-slotted screw. Clamp is UL Listed for use with cable sizes 14/2 through 10/3 with ground. Four nail holes included. Two 16-penny nails swaged at an angle in box*	50
12.5	For Metal-Clad Cable 2½" deep x 3" long x 2" wide Two Loom KOs and one ½" KO in each end, one ½" KO in bottom and flat bracket on one side offset %" from face. Two MXN clamps for MC, AC/BX and non- metallic sheathed cable (NM) included with 10/32 deep-slotted screws. Clamps are UL Listed for use with cable sizes 14/2 through 10/3 with ground. Four nail holes included*	50
	CAPACITY 12.5 12.5 12.5 12.5 12.5 12.5	 CAPACITY DESCRIPTION 12.5 2½" deep x 3" long x 2" wide Two Loom KOs and one ½" KO in each end and one ½" KO in bottom. Four nail holes included* 12.5 For Non-Metallic Cable 2½" deep x 3" long x 2" wide Two Loom KOs and one ½" KO in each end and one ½" KO in bottom. Four nail holes included. One Loom clamp for use on non-metallic sheathed cable with 10/32 deep-slotted screw assembled* 12.5 For Non-Metallic Cable 2½" deep x 3" long x 2" wide Two Loom KOs and one ½" KO in each end and one ½" KO in bottom. One Loom clamp for use on non-metallic sheathed cable with 10/32 deep-slotted screw assembled. Four nail holes included. Provisions for external nails included* 12.5 2½" deep x 3" long x 2" wide Two Loom KOs and one ½" KO in each end and one ½" KO in bottom. With old-work swing brackets* 12.5 For Metal-Clad Cable 2½" deep x 3" long x 2" wide Two Loom KOs and one ½" KO in each end and one ½" KO in bottom. One MXN clamp for MC, AC/BX and nonmetallic sheathed cable (NM) included with 10/32 deep-slotted screw. Clamp is UL Listed for use with cable sizes 14/2 through 10/3 with ground. Four nail holes included. Two 16-penny nails swaged at an angle in box* 12.5 For Metal-Clad Cable 2½" deep x 3" long x 2" wide Two Loom KOs and one ½" KO in each end, one ½" KO in bottom and flat bracket on one side offset %" KO in bottom and flat bracket on one side offset %" from face. Two MXN clamps for MC, AC/BX and non- metallic sheathed cable (NM) included with 10/32 deep-slotted screw. Clamps to ML, Listed for use with cable sizes 14/2 through 10/3 with ground. Four KO in bottom and flat bracket on one side offset %" from face. Two MXN clamps for MC, AC/BX and non- metallic sheathed cable (NM) included with 10/32 deep-slotted screws. Clamps to ML clased for use with cable sizes 14/2 through 10/3 with ground. Four

www.tnb.com

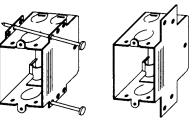
United States Tel: 901.252.8000 800.816.7809 Fax: 901.252.1354



Switch Boxes and Accessories

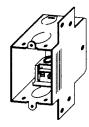
Welded Non-Gangable Switch Boxes — 213/16" Deep

CAT. NO.	CU. IN. Capacity	DESCRIPTION	STD. CTN.
73-ONCS	15.8	For Non-metallic Cable, 2 ¹³ / ₁₆ " deep x 3" long x 2 ⁹ / ₆₄ " wide Two Loom KOs and one ¹ / ₂ " KO in each end and one ¹ / ₂ " KO in bottom. One Loom clamp for use on non-metallic sheathed cable with 10/32 deep-slotted screw assembled. Two 16-penny nails swaged at an angle in box*	50
73-FBC	15.8	For Non-metallic Cable, 2 ¹³ / ₁₆ " deep x 3" long x 2 ⁹ / ₆₄ " wide Two Loom KOs and one ½" KO in each end, one ½" KO in bottom and flat bracket on one side offset ⁹ / ₁₆ " from face. One Loom clamp for use on non-metallic sheathed cable with 10/32 deep-slotted screw assembled. Four nail holes included*	50
73-FB-MXN	15.8	For Metal-Clad Cable , 2 ¹³ /16" deep x 3" long x 2⁹/64 " wide Two Loom KOs and one 1/2" KO in each end, one 1/2" KO in bottom and flat bracket on one side offset %=" from face. One MXN clamp for MC, AC/BX and non-metallic sheathed cable (NM) included with 10/32 deep-slotted screw. Clamp is UL Listed for use with cable sizes 14/2 through 10/3 with ground. Four nail holes included*	50



73-ONCS

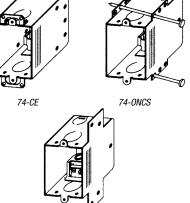
73-FBC



73-FB-MXN

Welded Non-Gangable Switch Boxes — 3" Deep

CAT. NO.	CU. IN. Capacity	DESCRIPTION	STD. CTN.
74-CE	18	For Non-metallic Cable, 3 ¹ / ₄ " deep x 3" long x 2 ¹ / ₄ " wide Two Loom KOs and one ½" KO in each end and one ½" KO in bottom. One Loom clamp for use on non-metallic sheathed cable with 10/32 deep-slotted screw assembled. Furnished with ears. Four nail holes included*	50
74-ONCS	18	For Non-metallic Cable, 3 ¹ / ₄ " deep x 3" long x 2 ¹ / ₄ " wide Two Loom KOs and one ½" KO in each end and one ½" KO in bottom. One Loom clamp for use on non-metallic sheathed cable with 10/32 deep-slotted screw assembled. Two 16-penny nails swaged at an angle in box*	50
74-FBC	18	For Non-metallic Cable, 3% " deep x 3" long x 2% " wide Two Loom KOs and one $1/2$ " KO in each end, one $1/2$ " KO in bottom and flat bracket on one side offset $4/6$ " from face. One Loom clamp for use on non-metallic sheathed cable with 10/32 deep-slotted screw assembled. Four nail holes included*	50



74-FBC

Welded Non-Gangable Switch Box — 3¹³/₃₂" Deep

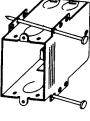
CAT. NO.	CU. IN. Capacity	DESCRIPTION	STD. CTN.
75-0NCS	20.0	For Non-metallic Cable, 3¹½2¹¹ deep x 3¹¹ long x 2½¹¹ wide Two Loom KOs and one ½ ¹¹ KO in each end and one ½ ¹¹ KO in bottom. Two Loom clamp for use on non-metallic sheathed cable with 10/32 deep-slotted screw assembled. Four nail holes included. Two 16-penny nails swaged at angle in box*.	50

*Uses Steel City® 100 series covers.



United States Tel: 901.252.8000 800.816.7809 Fax: 901.252.1354

Technical Services Tel: 888.862.3289



75-ONCS

www.tnb.com

Switch Boxes and Accessories

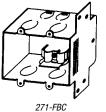
Welded Multi-Gangable Switch Boxes — 21/2" Deep

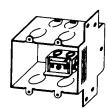
CAT. NO.	CAPACITY	DESCRIPTION	STD. CTN.
271-FBC	25.0	A Two-Gang Box — For Non-Metallic Cable, 2 ¹ / ₂ " deep x 3" long x 4" wide Two Loom KOs and two ¹ / ₂ " KOs in each end, flat bracket on one side and one ¹ / ₂ " KO in bottom. Two Loom clamps for use on non-metallic sheathed cable with 10/32 deep-slotted screws assembled. Flat bracket offset ⁹ / ₁₆ " from face*	25
271-FB-MXN	25.0	A Two-Gang Box — For Metal-Clad Cable, $2^1/2^n$ deep x $3^n \log x 4^n$ wide Two Loom KOs and two $1/2^n$ KOs in each end, flat bracket on one side and one $1/2^n$ KO in bottom. Two MXN clamps for MC, AC/BX and non-metallic sheathed cable (NM) included with 10/32 deep-slotted screws. Clamps are UL Listed for use with cable sizes 14/2 through 10/3 with ground. Flat bracket offset $9/_{16}^n$ from face*	25

*Uses Steel City® SB-2 covers.

4" x 2¹/₁₆" Thru-Wall Box

	CU. IN.		BOX DEPTH	STD.
CAT. NO.	CAPACITY	DESCRIPTION	(IN.)	CTN.
With Condui	t KOs for Plaste	er or Dry Wall		
CTDW	32.0	Drywall, partition type; one $1/2$ " and one $3/4$ " KO both ends: one $1/2$ " KO on one side. V bracket other side	4 ⁵ / ₁₆	25





271-FB-MXN

CTDW

Switch Box Extension

CAT. NO.	DESCRIPTION	STD. CTN.
SBEX	Cubic content 3.5 inches; fits snugly inside of all single-gang switch boxes; maximum adjustable depth 1/4"; furnished with 11/4"-long screws for mounting	50
UL Listing not applie	cable — subject to approval by local inspector.	



www.tnb.com

United States Tel: 901.252.8000 800.816.7809 Fax: 901.252.1354

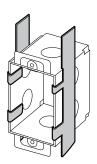


Switch Boxes and Accessories

Old-Work Box Support

- Quickly attaches box through finished drywall
- For up to 1¹/₂" thick drywall
- New 820D shipped in onepiece break-apart design
- Easy to install





CAT. NO.	FIG. No.	DESCRIPTION	STD. CTN.
820D	1	Old-work switch box steel-mounting holder	500 sets

Steel Low-Voltage Bracket

- Fixes to the switch box easily with the screws provided
- Works with any Steel City[®] switch box, regardless of depth
- · Single-screw fixing as well as two-screw fixing
- Low-voltage cable support is provided by fitting location tabs
- UL Listed for low-voltage support



			ঙা
CAT. NO.	DESCRIPTION	BOX DEPTH (IN.)	STD. CTN.
LVB	Bracketed to T&B boxes; provides	11/8	25
	means of installing a low-voltage device		
	alongside a regular switch or outlet		

Old-Work Box Support Clips

• Adapts to any wall thickness up to 3/4"

CAT. NO.	DESCRIPTION	STD. CTN.
OWC	Clips lock old-work steel switch boxes tightly to wall plaster, drywall, concrete block, brick or concrete. 2 required per box, (1 set)	250 sets
OW SWING EAR	Swing ears only (for field installations) with self-threading screws	50 (25 pair)





 \square



